





People matter survey

2024

Have your say

Overview

Result summary

Report overview

- About your report
- Privacy and anonymity
- Survey's theoretical framework
- Your comparator group
- Your response rate

People outcomes

- Scorecard: engagement index
- Engagement
- Scorecard: satisfaction, stress, intention to stay, inclusion
- Satisfaction
- Work-related stress levels
- Work-related stress causes
- Intention to stay

Key differences

- Highest scoring
- Lowest scoringMost improved
- Most declined
- Biggest positive difference from your comparator
- Biggest negative difference from your comparator

Taking action

 Taking action questions

Detailed results

Senior leadership

 Senior leadership questions

Organisational climate

- Scorecard
- Organisational integrity
- Collaboration
- Safety climate

Workgroup climate

- Scorecard
- Quality service delivery
- Innovation
- Workgroup support
- Safe to speak up

Job and manager factors

Scorecard

Inclusion

Scorecard:

Bullvina

Scorecard: emotional

negative behaviour

Sexual harassment

Discrimination

Violence and

agaression

effects of work

- Manager leadership
- Manager support
- Workload
- Learning and development
- Job enrichment
- Meaningful work
- Flexible working

Public sector values

- Scorecard
- Responsiveness
- Integrity
- Impartiality
- Accountability
- Respect
- Leadership
- Human rights

Topical questions

 Questions on topical issues including understanding the charter of human right and providing frank and impartial advice



About your report

The results in this report help your organisation build a positive workplace culture with integrity that live the public sector values.

Report contents

The visual on the right shows you what sections we've included in this report for your organisation's survey results.

Comparing data in this report

Your organisation took part in the survey in 2023 and 2022.

This means you'll be able to compare about 98% of this year's survey with your previous results.

Rounding of percentages

In this report, we round numbers up or down to their nearest whole percentage. This means some percentages may not add up to 100%.

Survey questions and definitions

Download Survey questions: Survey questions: People matter survey 2024 (DOCX, 83 pages) to see how we asked questions and defined concepts in the 2024 survey.

Overview

Report overview

- · About your report
- Privacy and anonymity
- Survey's theoretical framework
- Your comparator group
- Your response rate

People outcomes

Result summary

- Scorecard: engagement index
- Engagement
- Scorecard: satisfaction, stress, intention to stay, inclusion
- Satisfaction
- Work-related stress levels
- Work-related stress causes
- · Intention to stay

- Inclusion
- Scorecard: emotional effects of work
- Scorecard: negative behaviour
- Bullying
- Sexual harassment
- DiscriminationViolence and aggression

Key differences

- Highest scoring
- Lowest scoring
- Most improved
- Most declined
- Biggest positive difference from your comparator
- Biggest negative difference from your comparator

Taking action

 Taking action questions

Detailed results

Senior leadership

 Senior leadership questions

Organisational climate

- Scorecard
- Organisational integrity
- Collaboration
- Safety climate

Workgroup climate

- Scorecard
 - Quality service delivery
 - Innovation
 - Workgroup support
 - Safe to speak up

Job and manager factors

- Scorecard
- Manager leadership
- Manager support
- Workload
- Learning and development
- Job enrichment
- Meaningful work
- Flexible working

Public sector values

- Scorecard
- Responsiveness
- Integrity
- Impartiality
- AccountabilityRespect
- Leadership
- Human rights

Topical questions

 Questions on topical issues including understanding the charter of human right and providing frank and impartial advice



Privacy and anonymity

To protect you, we:

- use an anonymous survey link and everyone in your organisation receives the same survey link
- de-identify all survey response data provided to your organisation
- don't collect your name, date of birth or employee ID
- don't release employee experience results when fewer than 10 people in a work group have responded to the survey
- don't release employee experience results for demographic groups where organisations have fewer than 30 responses in total
- don't link the free-text comment reporting to any other survey information

Read more in our privacy policy.



Survey's theoretical framework

What this is

The framework provides an overview of the workplace factors and outcomes that the survey measures.

Why this is important

Based on theory and research, the framework focuses on core themes that help guide organisations in creating better workplaces.

We developed the framework in consultation with stakeholders from the public sector and Deakin University.

Our public sector values

The public sector values inform the professional and ethical conduct of everyone who works in the public sector.

As such, these values underpin the theoretical framework of the survey.

There's a strong link between workplace culture and how staff perceive their organisation lives the public sector values.

Senior leadership

- Lead the organisation
- · Set the culture
- Lead by example
- Actions influence outcomes

Organisation climate

- Organisational integrity
- Collaboration
- Safety climate

Workgroup climate

- Quality service delivery
- Innovation
- Workgroup support
- Safe to speak up

Job and manager

- Manager leadership
- Manager support
- Workload
- Learning and development
- Job enrichment
- Meaningful work
- · Flexible working

• Engagement

Outcomes

- Satisfaction
- Wellbeing work-related stress
- Wellbeing job related affect
- Intention to stay
- Acting on negative behaviours
- Inclusion

The public sector values that underpin the framework and all public sector organisations



Responsiveness



Integrity











Respect



Leadership



Human Rights

Your comparator group

What this is

This is a list of similar organisations to yours.

We try to make sure they're in the same industry your organisation is in.

Some organisations may not have taken part in the survey previously. This means your comparator group may be different to previous years.

How we use this in your report

In this report, we compare your organisation's survey results to your comparator group's results.

This is so you can compare how your organisation is doing in your industry or to similar organisations.

We refer to your comparator group in this report as 'comparator'.

Launch Victoria

Melbourne Market Authority

Parliament of Victoria

Ports Victoria

State Trustees Limited

V/Line Corporation

Victoria Legal Aid

Victorian Institute of Teaching

Victorian Managed Insurance Authority

Victorian Rail Track Corporation

VITS LanguageLink



Your response rate

What this is

This is how many staff in your organisation did the survey in 2024.

Why this is important

The higher the response rate, the more your results will reflect how staff feel.

If less than 100 completed the survey, consider how much one person could change your results.

For example, if only 25 people did the survey, 1 person would account for 4% of any result.

In this example, if your survey result and comparator group result or previous survey result are within 4% of each other, there is very little difference in the results.

How to read this

The number in the brackets () shows how many staff completed the survey this year.

2023		2024	
100% (13)		100% (14)	
Comparator Public Sector	60% 42%	Comparator Public Sector	64% 65%



People matter survey

2024

Have your say

Overview

Result summary

Report overview

- · About your report
- Privacy and anonymity
- Survey's theoretical framework
- Your comparator group
- Your response rate

People outcomes

- Scorecard: engagement index
- Engagement
- Scorecard: satisfaction, stress, intention to stay, inclusion
- Satisfaction
- Work-related stress levels
- Work-related stress causes
- Intention to stay

- InclusionScorecard: emotional effects of work
- Scorecard: negative behaviour
- BullyingSexual harassment
- Discrimination
- Violence and aggression

Key differences

- · Highest scoring
- Lowest scoring
- Most improvedMost declined
- Biggest positive
- difference from your comparator
- Biggest negative difference from your comparator

Taking action

 Taking action questions

Detailed results

Senior leadership

 Senior leadership questions

Organisational climate

- Scorecard
- Organisational integrity
- Collaboration
- · Safety climate

Workgroup climate

- Scorecard
- Quality service delivery
- Innovation
- Workgroup support
- Safe to speak up

Job and manager factors

- Scorecard
- Manager leadership
- Manager support
- Workload
- Learning and development
- Job enrichment
- Meaningful work
- Flexible working

Public sector values

- Scorecard
- Responsiveness
- Integrity
- Impartiality
- Accountability
- Respect
- Leadership
- Human rights

Topical questions

 Questions on topical issues including understanding the charter of human right and providing frank and impartial advice

Your employee engagement index

What is this

Engaged employees are committed to their organisation's goals and values, and motivated to contribute to organisational success.

The employee engagement index is a score out of 100. It is a weighting of all engagement question responses.

The weightings for each engagement response are:

- strongly agree is 100 points
- agree is 75 points
- neither agree nor disagree is 50 points
- disagree is 25 points
- strongly disagree is 0 points

Why this is important

High engagement may lead to greater satisfaction and lower absences, turnover and workplace stress.

2023		2024	
83		80	
Comparator	70	Comparator	71
Public Sector	68	Public Sector	68



Engagement question results 1 of 2

What is this

This is the overall sense of pride, attachment, inspiration, motivation and advocacy your employees have for your organisation.

Your group's engagement index

Your 2024 index is 80.

Why this is important

High engagement drives greater productivity, employee wellbeing and lower absences, turnover and workplace stress.

How to read this

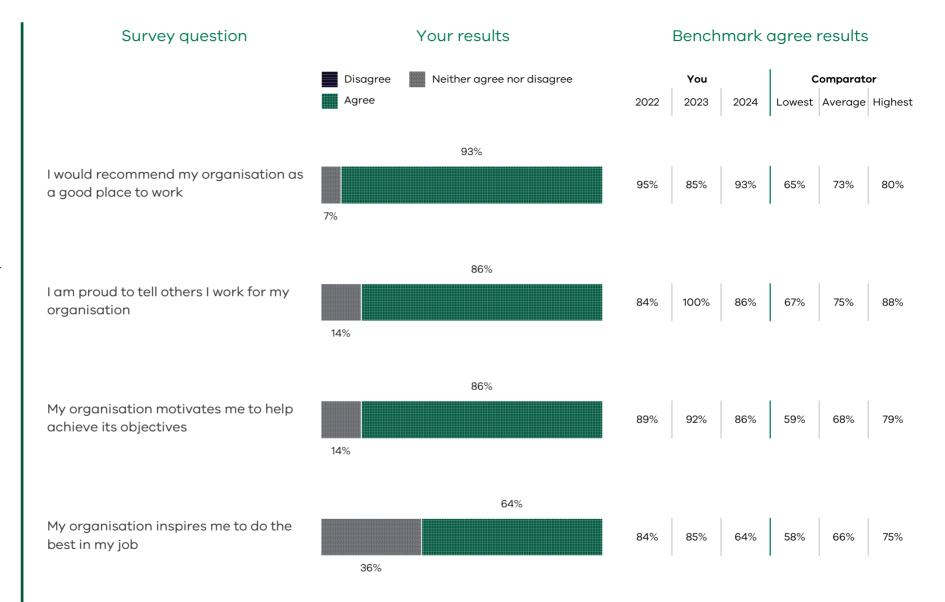
Under 'Your results', see results for each question in descending order by most agreed.

'Agree' combines responses for agree and strongly agree and 'Disagree' combines responses for disagree and strongly disagree.

Under 'Benchmark results', compare your comparator groups overall, lowest and highest scores with your own.

Example

93% of your staff who did the survey agreed or strongly agreed with 'I would recommend my organisation as a good place to work'.





Engagement question results 2 of 2

What is this

This is the overall sense of pride, attachment, inspiration, motivation and advocacy your employees have for your organisation.

Your group's engagement index

Your 2024 index is 80.

Why this is important

High engagement drives greater productivity, employee wellbeing and lower absences, turnover and workplace stress.

How to read this

Under 'Your results', see results for each question in descending order by most agreed.

'Agree' combines responses for agree and strongly agree and 'Disagree' combines responses for disagree and strongly disagree.

Under 'Benchmark results', compare your comparator groups overall, lowest and highest scores with your own.

Example

57% of your staff who did the survey agreed or strongly agreed with 'I feel a strong personal attachment to my organisation'.

Survey question Your results Benchmark agree results Disagree Neither agree nor disagree 2022 2023 2024 Lowest Average Highest 14% 57% I feel a strong personal attachment to my organisation 63% 62% 57% 54% 62% 71%

29%

Scorecard: satisfaction, stress, intention to stay, inclusion

What is this

This scorecard provides overall results for satisfaction, high to severe work-related stress, intention to stay and inclusion.

There are more people outcomes scorecards throughout this report.

Why this is important

This page shows which outcomes are performing well and which outcomes you can look to improve.

How to read this

Each label represents a group of questions in the survey about people outcomes.

Each result is the overall percentage of positive responses for your organisation, comparator and public sector.

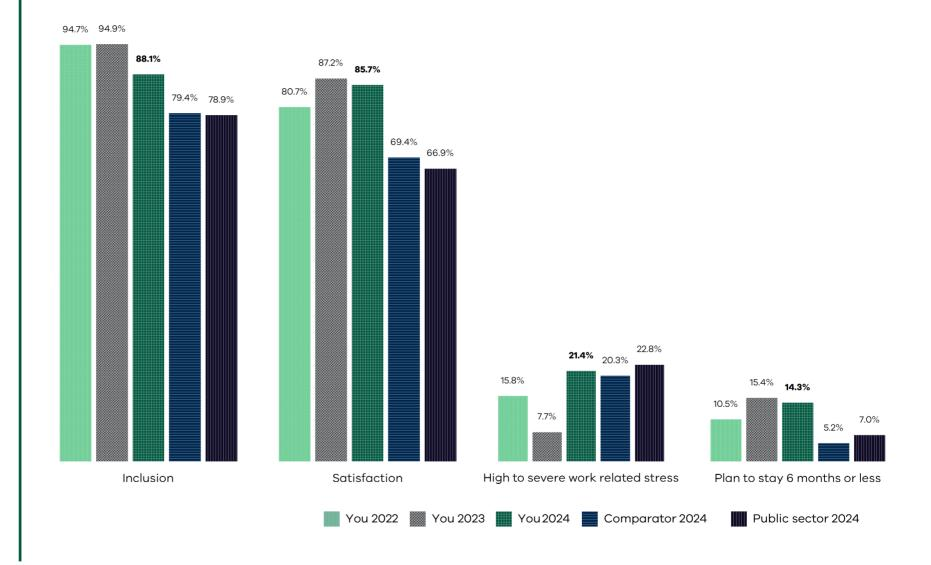
Example

In 2024:

 88.1% of your staff who did the survey responded positively to questions about Inclusion.

Compared to:

 79.4% of staff in your comparator group and 78.9% of staff across the public sector.





Satisfaction question results

What is this

This is how satisfied staff are with their iobs, work-life balance and career development.

Why this is important

High satisfaction may lead to improved engagement, performance and lower absences and turnover.

How to read this

Under 'Your results' see results for each question in descending order by most satisfied.

'Satisfied' combines responses for satisfied and very satisfied and 'Dissatisfied' combines responses for dissatisfied and very dissatisfied.

Under 'Benchmark results', compare your comparator groups overall, lowest and highest scores with your own.

Example

86% of your staff who did the survey were satisfied or very satisfied with 'How satisfied are you with your career development within your current organisation'.

Survey question Your results Benchmark satisfied results Neither satisfied nor Dissatisfied You Comparator dissatisfied Satisfied Lowest Average Highest 2022 2023 2024 14% 86% Considering everything, how satisfied are you with your current job 14% 86% How satisfied are you with the work/life balance in your current job 7% 86% How satisfied are you with your career

development within your current organisation



Work-related stress levels

What is this

This is the level of stress experienced by employees in response to work-related factors.

Why this is important

Stress can negatively affect peoples health and wellbeing as well as their performance and behaviour.

How to read this

In this survey we asked staff to tell us their stress level.

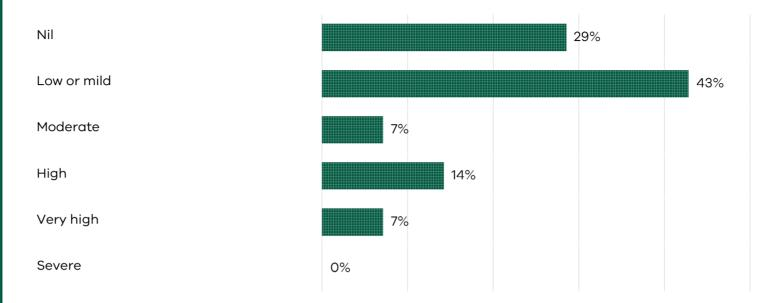
The graph at the top shows how staff in your group rated their current levels of work-related stress.

The numbers below show the percentage of staff in your group who said they experienced high to severe stress in 2024 compared to 2023, your comparator and the public sector.

Example

21% of your staff who did the survey said they had high to severe stress in 2024. This is compared to 20% of staff in your comparator group and 23% of staff across the public sector.

How would you rate your current level of work-related stress? (You 2024)



Reported levels of high to severe stress

2023		2024	
8%		21%	
Comparator	23%	Comparator	20%
Public Sector	24%	Public Sector	23%



Work-related stress causes

What is this

This is the main work-related causes of stress reported by staff.

Why this is important

Stress can negatively affect peoples health and wellbeing as well as their performance and behaviour.

How to read this

In the survey, we ask staff to tell us if they have experienced mild to severe stress at work, as shown in the visual above the table.

If they answer yes, we ask them to tell us what caused the stress. They can select more than one cause.

In descending order, the table shows the top 10 causes.

Example

71% of your staff who did the survey said they experienced mild to severe stress. Of that 71%, 70% said the top reason was 'Time pressure'.

10	4
71%	29%

Experienced some work-related stress Did not experience some work-related stress

Of those that experienced work related stress it was from	You 2023	You 2024	Comparator 2024	Public sector 2024
Time pressure	60%	70%	39%	42%
Workload	60%	60%	43%	47%
Unclear job expectations	-	30%	12%	14%
Content, variety, or difficulty of work	30%	20%	13%	12%
Work that doesn't match my skills or experience	-	20%	6%	6%
Competing home and work responsibilities	10%	20%	11%	13%
Job security	10%	10%	8%	10%
Other changes due to COVID-19	-	10%	1%	0%



Work-related stress

What is this

This is how manageable your staff feels their stress at your organisation.

Why this is important

Stress can negatively affect peoples health and wellbeing as well as their performance and behaviour.

How to read this

Under 'Your results', see results for each question in descending order by most agreed.

'Agree' combines responses for agree and strongly agree and 'Disagree' combines responses for disagree and strongly disagree.

Under 'Benchmark results', compare your comparator groups overall, lowest and highest scores with your own.

Example

71% of your staff who did the survey said the amount of stress in their job was manageable.

Survey question

The amount of stress in my job is manageable

Your results



14%

Not	Not	71%	54%	68%	0.49/
asked	asked	/1%	54%	08%	84%

Benchmark agree results

Intention to stay

What is this

This is what your staff intend to do with their careers in the near future.

Why this is important

In the public sector, we want to attract, keep, motivate and engage staff.

How to read this

In the survey, we ask staff to tell us how long they intend to work at their organisation.

Example

7% of your group who did the survey said they intended to work for your organisation for Over 6 months and up to 1 year.

Employees plan to work at your organisation for	You 2023	You 2024	Comparator 2024	Public sector 2024
6 months or less	15%	14%	5%	7%
Over 6 months and up to 1 year	23%	7%	8%	10%
Over 1 year and up to 3 years	31%	43%	22%	25%
Over 3 years and up to 5 years	15%	14%	14%	16%
Over 5 years	15%	21%	50%	42%



Inclusion question results

What is this

This is how many staff experience that they belong, and can be themselves, at work.

Why this is important

When people feel like they belong, they can bring their true selves and lived experience to their work and workplace. This leads to increased productivity, wellbeing and better outcomes for the community.

How to read this

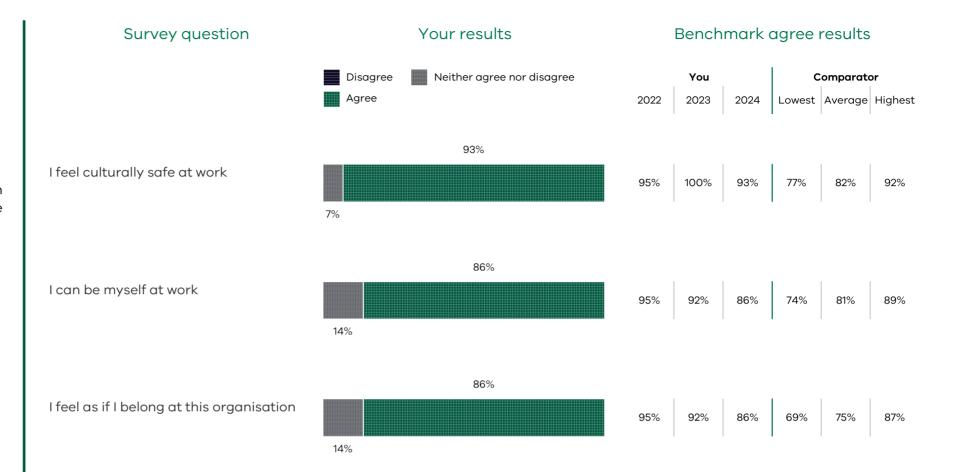
Under 'Your results', see results for each question in descending order by most agreed.

'Agree' combines responses for agree and strongly agree and 'Disagree' combines responses for disagree and strongly disagree.

Under 'Benchmark results', compare your comparator groups overall, lowest and highest scores with your own.

Example

93% of your staff who did the survey agreed or strongly agreed with 'I feel culturally safe at work'.







Inclusion - Barriers to success

What is this

This is a list of things that staff felt were barriers to their success at work.

Why this is important

These results can show areas of focus for improvement to enable employee success in the workplace.

How to read this

In the survey, we ask staff to select from a list, any barriers they have experienced and believe to have hindered their success at work. They can select more than one option.

Why there are no further details

We've not published the results for individual response options.
We do this to protect participant anonymity.

Staff who experienced one or more barriers to success at work

1	13
7%	93%
Experienced barriers listed	Did not experience any of the barriers listed



Inclusion - Witnessed barriers to success

What is this

This is a list of things that staff witnessed were barriers to their success of other employees at work.

Why this is important

These results can show areas of focus for improvement to enable employee success in the workplace.

How to read this

In the survey, we ask staff to choose from a list, any barriers that they may have witnessed that hinder the success of other employees at work. They can select more than one option.

Why there are no further details

We've not published the results for individual response options.
We do this to protect participant anonymity.

Staff who witnessed one or more barriers to success at work

14
100%

Witnessed barriers listed

Did not witness barriers listed

Scorecard: emotional effects of work

What is this

This is the level of positive and negative feelings experienced by staff in the 3 months before the survey.

Why this is important

Positive feelings can lead to higher wellbeing and job satisfaction and a lower chance of burnout.

How to read this

Each label represents a question in the survey about emotional effects of work.

Each result is the percentage of staff who said they often, very often or always felt happy, enthusiastic, worried or miserable in the past 3 months.

You can compare these with your comparator group and the public sector.

Example

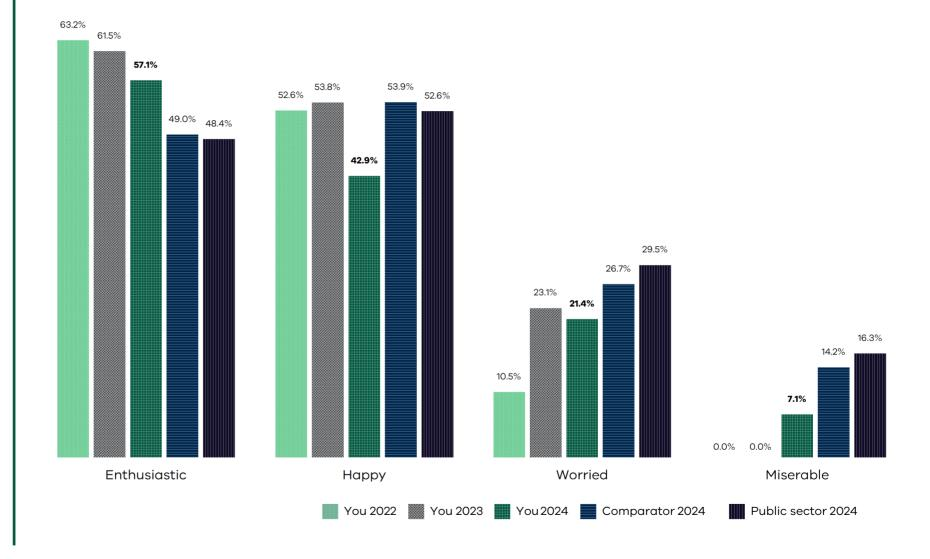
In 2024:

• 42.9% of your staff who did the survey said work made them feel happy.

Compared to:

• 53.9% of staff in your comparator group and 52.6% of staff across the public sector.

Thinking about the last three months, how often has work made you feel ...





Scorecard: negative behaviours

What is this

This is how many staff have experienced negative behaviours at work in the past 12 months.

Why this is important

Negative behaviours can be detrimental to health and wellbeing as well as performance and behaviour.

How to read this

Each label represents a question in the survey about negative behaviour.
Each result is the percentage of staff who said they experienced bullying, sexual harassment, discrimination or violence and aggression in the past 12 months.

You can compare these with your comparator group and the public sector.

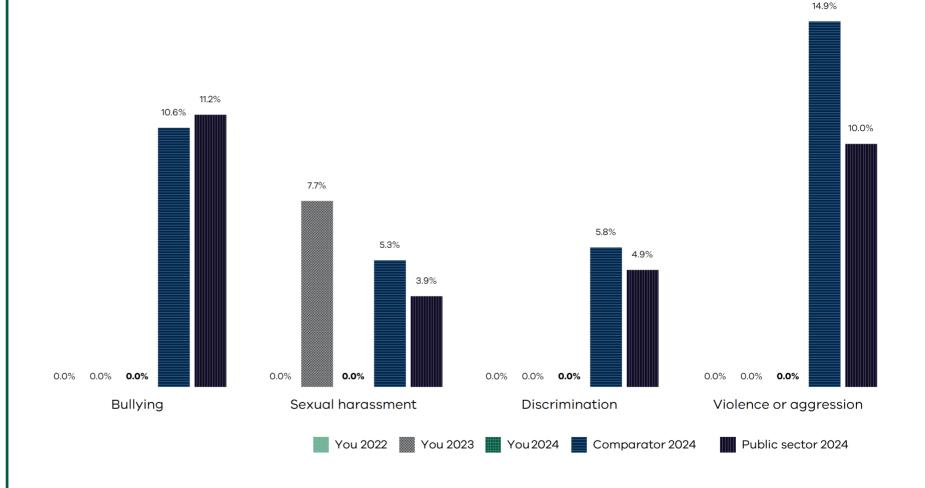
Example

In 2024:

• 0.0% of your staff who did the survey stated they experienced 'Bullying' in the last 12 months.

Compared to:

• 10.6% of staff in your comparator group and 11.2% of staff across the public sector.



Bullying

What is this

This is repeated unreasonable behaviour directed at an employee that creates a risk to their health and safety.

Why this is important

Bullying can have an immediate and longterm negative impact on those involved, including those who witness bullying.

Why there is no data here

We've not published the results for this section because less than 10 people said they experienced bullying.

We do this to protect the respondents.

Sexual harassment

What is this

This is non-consensual or unwelcome sexual behaviour that could cause an employee to feel offended, humiliated or intimidated.

Why this is important

Sexual harassment can have an immediate and long-term negative impact on those involved, including those who witness sexual harassment.

Why there is no data here

We've not published the results for this section because less than 10 people said they experienced sexual harassment.
We do this to protect the respondents.

Discrimination

What is this

Discrimination is when a person treats, or proposes to treat, a person unfavourably because of their personal characteristics, such as their age or gender, or other attributes.

Why this is important

Staff expect to have a safe and inclusive working environment to work in that is free of discrimination.

Why there is no data here

We've not published the results for this section because less than 10 people said they experienced discrimination.
We do this to protect the respondents.

Violence and aggression

What is this

This is when staff are abused, threatened or assaulted in a situation related to their work.

Why this is important

Violence and aggression can have an immediate and long-term negative impact on those involved, including those who witness violence and aggression.

Why there is no data here

We've not published the results for this section because less than 10 people said they experienced violence or aggression. We do this to protect the respondents.

Negative behaviour

Witnessing negative behaviours

What is this

This is where staff witnessed people acting in a negative way against a colleague.

Why this is important

Witnessing negative behaviour can still have a negative impact on the person, as it does on the victim.

How to read this

In the survey, we asked staff to tell us if they'd witnessed any negative behaviour at work.

They could tell us with one or more answers if they witnessed negative behaviour and what type they witnessed.

In descending order, the table shows the answers.

Example

0% of your staff who did the survey said they witnessed some negative behaviour at work.

100% said 'No, I have not witnessed any of the situations above'.

Have you witnessed any negative behaviour at work in the last 12 months?





People matter survey

2024

Have your say

Overview

Result summary

Report overview

- About your report
- Privacy and anonymity
- Survey's theoretical framework
- Your comparator group
- Your response rate

People outcomes

- Scorecard: engagement index
- Engagement
- Scorecard: satisfaction, stress, intention to stay, inclusion
- Satisfaction
- Work-related stress levels
- Work-related stress causes
- Intention to stay

| '

· Highest scoring

Key differences

- Lowest scoring
- Most improved
- Most declinedBiggest positive
- Biggest positive difference from your comparator
- Biggest negative difference from your comparator

Taking action

 Taking action questions

Detailed results

Senior leadership

 Senior leadership questions

Organisational climate

- Scorecard
- Organisational integrity
- Collaboration
- · Safety climate

Workgroup climate

- Scorecard
- Quality service delivery
- Innovation
- Workgroup support
- Safe to speak up

Job and manager factors

Scorecard

Inclusion

Scorecard:

Bullvina

Scorecard: emotional

negative behaviour

Sexual harassment

Discrimination

Violence and

agaression

effects of work

- Manager leadership
- Manager support
- Workload
- Learning and development
- Job enrichment
- Meaningful work
- Flexible working

Public sector values

- Scorecard
- Responsiveness
- Integrity
- Impartiality
- Accountability
- Respect
- Leadership
- Human rights

Topical questions

 Questions on topical issues including understanding the charter of human right and providing frank and impartial advice

Highest scoring questions

What is this

These are the questions your group had the highest agreement or satisfaction with in 2024.

How to read this

Use this data to see where your group has the highest agreement or satisfaction with questions from the 2024 survey.

In this table, your score for this year is shown in the 'You 2024' column.

You can also compare your 2024 scores against your 2023 scores and your 2024 comparator group.

Example

On the first row 'Meaningful work', the 'You 2024' column shows 100% of your staff who did the survey agreed with 'I can make a worthwhile contribution at work'. In the 'Change from 2023' column, you have a 0% change, which is a neutral trend.

Question group	Highest scoring questions	You 2024	Change from 2023	Comparator 2024
Meaningful work	I can make a worthwhile contribution at work	100%	0%	92%
Meaningful work	I achieve something important through my work	100%	0%	89%
Job enrichment	I understand how my job helps my organisation achieve its goals	100%	0%	93%
Job enrichment	I have the authority to do my job effectively	100%	+8%	77%
Flexible working	I am confident that if I requested a flexible work arrangement, it would be given due consideration	100%	0%	76%
Quality service delivery	My workgroup provides high quality advice and services	100%	0%	82%
Workgroup support	People in my workgroup treat each other with respect	100%	+15%	84%
Workgroup support	People in my workgroup are politically impartial in their work	100%	0%	79%
Workgroup support	People in my workgroup are honest, open and transparent in their dealings	100%	+8%	76%
Workgroup support	People in my workgroup appropriately manage conflicts of interest	100%	+8%	76%



Lowest scoring questions

What is this

These are the questions your group had the lowest agreement or satisfaction with in 2024.

How to read this

Use this data to see where your group has the lowest agreement or satisfaction with questions from the 2024 survey.

In this table, your score for this year is shown in the 'You 2024' column.

You can also compare your 2024 scores against your 2023 scores and your 2024 comparator group.

Example

On the first row 'Human rights', the 'You 2024' column shows 50% of your staff who did the survey agreed with 'I understand how the Charter of Human Rights and Responsibilities applies to my work'. In the 'Change from 2023' column, you have a - 27% change, which is a negative trend.

Question group	Lowest scoring questions	You 2024	Change from 2023	Comparator 2024
Human rights	I understand how the Charter of Human Rights and Responsibilities applies to my work	50%	-27%	75%
Safety climate	In my workplace, there is good communication about psychological safety issues that affect me	50%	-19%	59%
Engagement	I feel a strong personal attachment to my organisation	57%	-4%	62%
Taking action	My organisation has made improvements based on the survey results from last year	57%	+3%	41%
Engagement	My organisation inspires me to do the best in my job	64%	-20%	66%
Organisational integrity	My organisation takes steps to eliminate bullying, harassment and discrimination	64%	+3%	71%
Learning and development	I am satisfied with the opportunities to progress in my organisation	71%	+18%	50%
Workload	The workload I have is appropriate for the job that I do	71%	+10%	66%
Workload	I have enough time to do my job effectively	71%	+2%	64%
Innovation	My workgroup is quick to respond to opportunities to do things better	71%	-29%	73%



Most improved

What is this

This is where staff feel their group has most improved.

How to read this

Use this data to see if your organisation has a developing or changing trend.
In this table, your trend is shown in the 'Increase from 2023' column.

When you use this data, focus on the increase instead of individual numbers.

This is because the increase from 2023 shows you where the most positive changes are happening in your organisation.

Example

On the first row 'Learning and development', the 'You 2024' column shows 71% of your staff who did the survey agreed with 'I am satisfied with the opportunities to progress in my organisation'. In the 'Increase from 2023' column, you have a 18% increase, which is a positive trend.

Question group	Most improved from last year	You 2024	Increase from 2023	Comparator 2024
Learning and development	I am satisfied with the opportunities to progress in my organisation	71%	+18%	50%
Safety climate	My organisation has effective procedures in place to support employees who may experience stress	71%	+18%	56%
Safety climate	Senior leaders show support for stress prevention through involvement and commitment	93%	+16%	54%
Workgroup support	People in my workgroup treat each other with respect	100%	+15%	84%
Safety climate	Senior leaders consider the psychological health of employees to be as important as productivity	100%	+15%	61%
Workload	The workload I have is appropriate for the job that I do	71%	+10%	66%
Innovation	My workgroup encourages employee creativity	71%	+10%	67%
Safety climate	All levels of my organisation are involved in the prevention of stress	71%	+10%	53%
Learning and development	I am satisfied with the way my learning and development needs have been addressed in the last 12 months	86%	+9%	60%
Quality service delivery	My workgroup has clear lines of responsibility	86%	+9%	74%



Most declined

What is this

This is where staff feel their group has most declined.

How to read this

Use this data to see if your organisation has a developing or changing trend.
In this table, your trend is shown in the 'Decrease from 2023' column.

When you use this data, focus on the decrease instead of individual numbers. This is because the decrease from 2023 shows you where the most negative changes are happening in your organisation.

Example

On the first row 'Innovation', the 'You 2024' column shows 71% of your staff who did the survey agreed with 'My workgroup is quick to respond to opportunities to do things better'.

In the 'Decrease from 2023' column, you have a 29% decrease, which is a negative trend.

Question group	Largest decline from last year	You 2024	Decrease from 2023	Comparator 2024
Innovation	My workgroup is quick to respond to opportunities to do things better	71%	-29%	73%
Human rights	I understand how the Charter of Human Rights and Responsibilities applies to my work	50%	-27%	75%
Innovation	My workgroup learns from failures and mistakes	71%	-21%	73%
Engagement	My organisation inspires me to do the best in my job	64%	-20%	66%
Safety climate	In my workplace, there is good communication about psychological safety issues that affect me	50%	-19%	59%
Meaningful work	I get a sense of accomplishment from my work	86%	-14%	83%
Engagement	I am proud to tell others I work for my organisation	86%	-14%	75%
Organisational integrity	I believe the promotion processes in my organisation are fair	79%	-14%	46%
Organisational integrity	I have an equal chance at promotion in my organisation	79%	-14%	48%
Safe to speak up	People in my workgroup are able to bring up problems and tough issues	71%	-13%	75%



Biggest positive difference from comparator

What is this

This is where your staff have agreed more to a question compared to staff at similar organisations.

How to read this

Use this data to see where your organisation has the biggest positive difference with questions from the 2024 survey compared to your comparator group.

In this table, the difference to your comparator is shown in the 'Difference' column.

Example

On the first row 'Safety climate', the 'You 2024' column shows 100% of your staff who did the survey agreed with 'Senior leaders consider the psychological health of employees to be as important as productivity'.

The 'Difference' column, shows that agreement for this question was 39% higher than in your comparator.

Question group	Biggest positive difference from comparator	You 2024	Difference +39%	Comparator 2024 61%	
Safety climate	Senior leaders consider the psychological health of employees to be as important as productivity	100%			
Safety climate	Senior leaders show support for stress prevention through involvement and commitment	93%	+38%	54%	
Collaboration	Workgroups across my organisation willingly share information with each other	100%	+38%	62%	
Senior leadership	Senior leaders demonstrate honesty and integrity	100%	+33%	67%	
Senior leadership	Senior leaders model my organisation's values	100%	+33%	67%	
Organisational integrity	I believe the recruitment processes in my organisation are fair	93%	+33%	60%	
Organisational integrity	I believe the promotion processes in my organisation are fair	79%	+32%	46%	
Senior leadership	Senior leaders provide clear strategy and direction	93%	+32%	61%	
Taking action	I believe my organisation will make improvements based on the results of this year's survey	86%	+32%	54%	
Organisational integrity	I have an equal chance at promotion in my organisation	79%	+31%	48%	



Biggest negative difference from comparator

What is this

This is where your staff have agreed less to a question compared to staff at similar organisations.

How to read this

Use this data to see where your organisation has the biggest negative difference with questions from the 2024 survey compared to your comparator group.

In this table, the difference to your comparator is shown in the 'Difference' column.

Example

On the first row 'Human rights', the 'You 2024' column shows 50% of your staff who did the survey agreed with 'I understand how the Charter of Human Rights and Responsibilities applies to my work'. The 'Difference' column, shows that agreement for this question was 25% lower than in your comparator.

Question group	Biggest negative difference from comparator		Difference	Comparator 2024	
Human rights	I understand how the Charter of Human Rights and Responsibilities applies to my work	50%	-25%	75%	
Safety climate	In my workplace, there is good communication about psychological safety issues that affect me	50%	-9%	59%	
Organisational integrity	My organisation takes steps to eliminate bullying, harassment and discrimination	64%	-7%	71%	
Engagement	I feel a strong personal attachment to my organisation	57%	-5%	62%	
Safe to speak up	People in my workgroup are able to bring up problems and tough issues	71%	-3%	75%	
Manager support	My manager gives me feedback that helps me improve my performance	71%	-3%	74%	
Job enrichment	I clearly understand what I am expected to do in this job	86%	-2%	88%	
Engagement	My organisation inspires me to do the best in my job	64%	-2%	66%	
Innovation	My workgroup learns from failures and mistakes	71%	-2%	73%	
Innovation	My workgroup is quick to respond to opportunities to do things better	71%	-1%	73%	



People matter survey

2024

Have your say

Overview

Result summary

Report overview

- · About your report
- Privacy and anonymity
- Survey's theoretical framework
- Your comparator group
- Your response rate

People outcomes

- Scorecard: engagement index
- Engagement
- Scorecard: satisfaction, stress, intention to stay, inclusion
- Satisfaction
- Work-related stress levels
- Work-related stress causes
- Intention to stay

Key differences

- Highest scoring
- Lowest scoringMost improved
- Most declined
- Biggest positive difference from your comparator
- Biggest negative difference from your comparator

Taking action

 Taking action questions

Detailed results

Senior leadership

 Senior leadership questions

Organisational climate

- Scorecard
- Organisational integrity
- Collaboration
- Safety climate

Workgroup climate

- Scorecard
- Quality service delivery
- Innovation
- Workgroup support
- Safe to speak up

Job and manager factors

Scorecard

Inclusion

Scorecard:

Bullvina

Scorecard: emotional

negative behaviour

Sexual harassment

Discrimination

Violence and

agaression

effects of work

- Manager leadership
- Manager support
- Workload
- Learning and development
- Job enrichment
- Meaningful work
- Flexible working

Public sector values

- Scorecard
- Responsiveness
- Integrity
- Impartiality
- Accountability
- Respect
- Leadership
- Human rights

Topical questions

 Questions on topical issues including understanding the charter of human right and providing frank and impartial advice

Taking action

What is this

This is how well staff feel their organisation takes action and makes improvements from your survey results.

Why this is important

If your organisation takes action as a result of survey results, your staff may feel their feedback is valuable.

How to read this

Under 'Your results', see results for each question in descending order by most agreed.

'Agree' combines responses for agree and strongly agree and 'Disagree' combines responses for disagree and strongly disagree.

Under 'Benchmark results', compare your comparator groups overall, lowest and highest scores with your own.

Example

86% of your staff who did the survey agreed or strongly agreed with 'I believe my organisation will make improvements based on the results of this year's survey'.

Survey question

Your results

Benchmark agree results

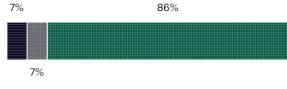
Comparator

Lowest Average Highest

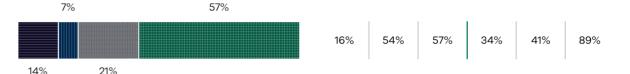
Disagree	Neither agree nor disagree		You	
Don't know	Agree	2022	2023	202
				1

I believe my organisation will make improvements based on the results of this year's survey

My organisation has made improvements based on the survey results from last year







People matter survey

2024

Have your say

Overview

Result summary

Report overview

- · About your report
- Privacy and anonymity
- Survey's theoretical framework
- Your comparator group
- Your response rate

People outcomes

- Scorecard: engagement index
- Engagement
- Scorecard: satisfaction, stress, intention to stay, inclusion
- Satisfaction
- Work-related stress levels
- Work-related stress causes
- Intention to stay

- Highest scoring
- Lowest scoringMost improved

Key differences

- Most declined
- Biggest positive difference from your comparator
- Biggest negative difference from your comparator

Taking action

 Taking action questions

Detailed results

Senior leadership

 Senior leadership questions

Organisational climate

- Scorecard
- Organisational integrity
- Collaboration
- Safety climate

Workgroup climate

- Scorecard
- Quality service delivery
- Innovation
- Workgroup support
- Safe to speak up

Job and manager factors

Scorecard

Inclusion

Scorecard:

Bullvina

Scorecard: emotional

negative behaviour

Sexual harassment

Discrimination

Violence and

agaression

effects of work

- Manager leadership
- Manager support
- Workload
- Learning and development
- Job enrichment
- Meaningful work
- Flexible working

Public sector values

- Scorecard
- Responsiveness
- Integrity
- Impartiality
- Accountability
- Respect
- Leadership
- Human rights

Topical questions

 Questions on topical issues including understanding the charter of human right and providing frank and impartial advice

Senior leadership

Senior leadership

What is this

This is how supported staff feel by senior leaders in their organisation and how well they believe senior leaders communicate.

Why this is important

Supportive senior leaders who communicate well mean staff may feel more connected to their work and organisation.

How to read this

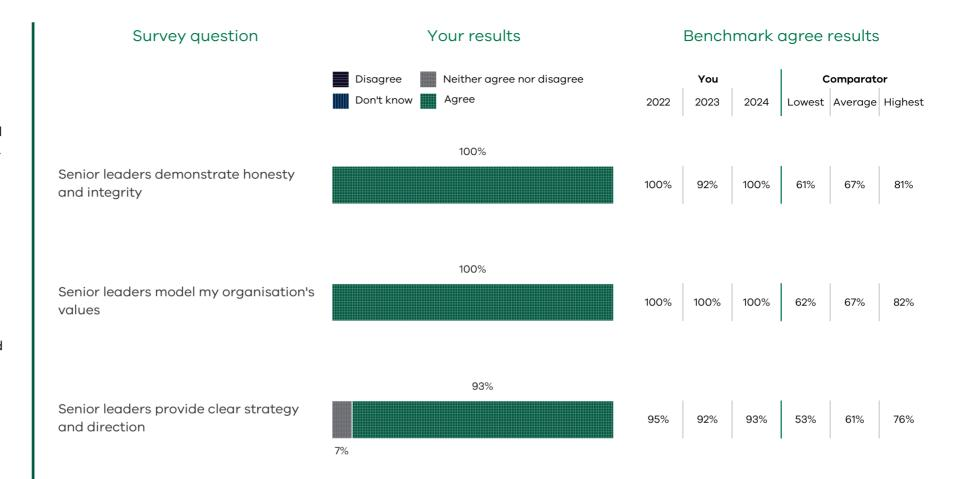
Under 'Your results', see results for each question in descending order by most agreed.

'Agree' combines responses for agree and strongly agree and 'Disagree' combines responses for disagree and strongly disagree.

Under 'Benchmark results', compare your comparator groups overall, lowest and highest scores with your own.

Example

100% of your staff who did the survey agreed or strongly agreed with 'Senior leaders model my organisation's values'.





People matter survey

2024

Have your say

Overview

Result summary

Report overview

- · About your report
- Privacy and anonymity
- Survey's theoretical framework
- Your comparator group
- Your response rate

People outcomes

- Scorecard: engagement index
- Engagement
- Scorecard: satisfaction, stress, intention to stay, inclusion
- Satisfaction
- Work-related stress levels
- Work-related stress causes
- Intention to stay

Key differences

- Highest scoring
- Lowest scoring
- Most improvedMost declined
- Biggest positive difference from your

comparator

 Biggest negative difference from your comparator

Taking action

 Taking action questions

Detailed results

Senior leadership

 Senior leadership questions

Organisational climate

- Scorecard
- Organisational integrity
- Collaboration
- Safety climate

Workgroup climate

- Scorecard
- Quality service delivery
- Innovation
- Workgroup support
- Safe to speak up

Job and manager factors

Scorecard

Inclusion

Scorecard:

Bullvina

Scorecard: emotional

negative behaviour

Sexual harassment

Discrimination

Violence and

agaression

effects of work

- Manager leadership
- Manager support
- Workload
- Learning and development
- Job enrichment
- Meaningful work
- Flexible working

Public sector values

- Scorecard
- Responsiveness
- Integrity
- Impartiality
- Accountability
- Respect
- Leadership
- Human rights

Topical questions

 Questions on topical issues including understanding the charter of human right and providing frank and impartial advice

Scorecard

What is this

This scorecard provides overall results for each factor in the organisation climate part of the survey's theoretical framework.

Why this is important

This page shows which factors are performing well and which factors you can look to improve.

How to read this

Each label represents a group of questions in the survey about organisational climate. Each result is the overall percentage of positive responses for your organisation, comparator and public sector.

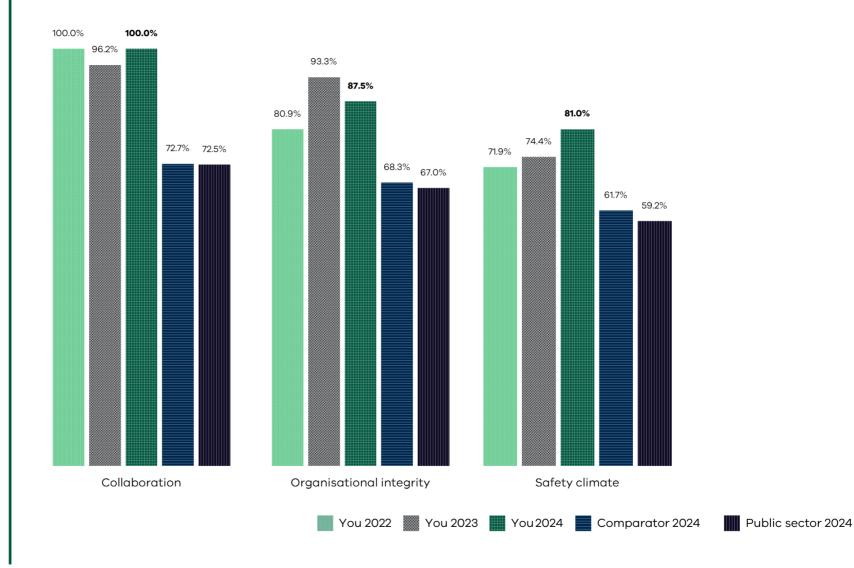
Example

In 2024:

 100.0% of your staff who did the survey responded positively to questions about Collaboration.

Compared to:

 72.7% of staff in your comparator group and 72.5% of staff across the public sector.



Organisational integrity 1 of 2

What is this

This is how much trust staff have in your organisation's ability to operate, implement policy and deliver services for Victorians.

Why this is important

We need the community to have high trust in how we work and what we do.

How to read this

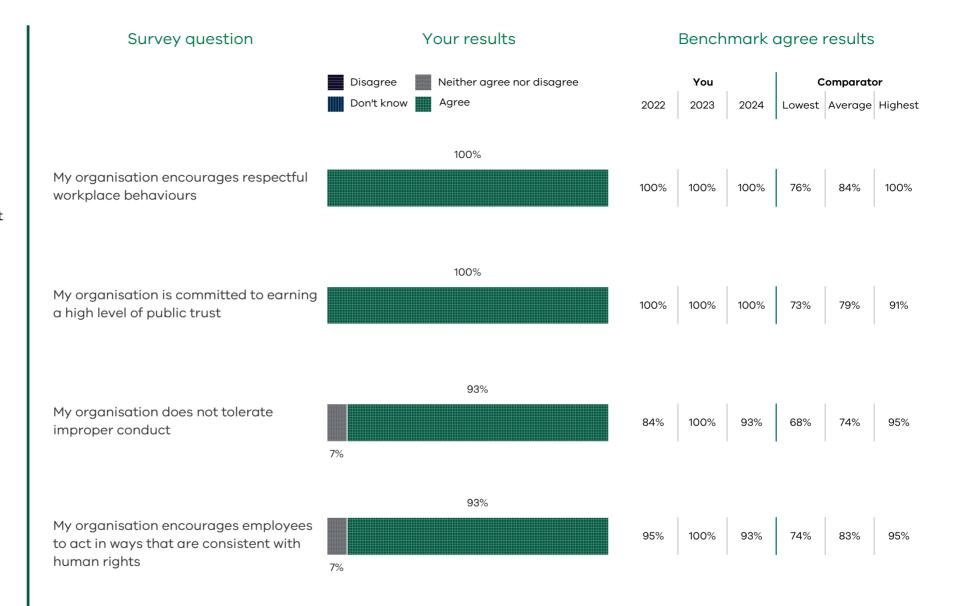
Under 'Your results', see results for each question in descending order by most agreed.

'Agree' combines responses for agree and strongly agree and 'Disagree' combines responses for disagree and strongly disagree.

Under 'Benchmark results', compare your comparator groups overall, lowest and highest scores with your own.

Example

100% of your staff who did the survey agreed or strongly agreed with 'My organisation is committed to earning a high level of public trust'.





Organisational integrity 2 of 2

What is this

This is how much trust staff have in your organisation's ability to operate, implement policy and deliver services for Victorians.

Why this is important

We need the community to have high trust in how we work and what we do.

How to read this

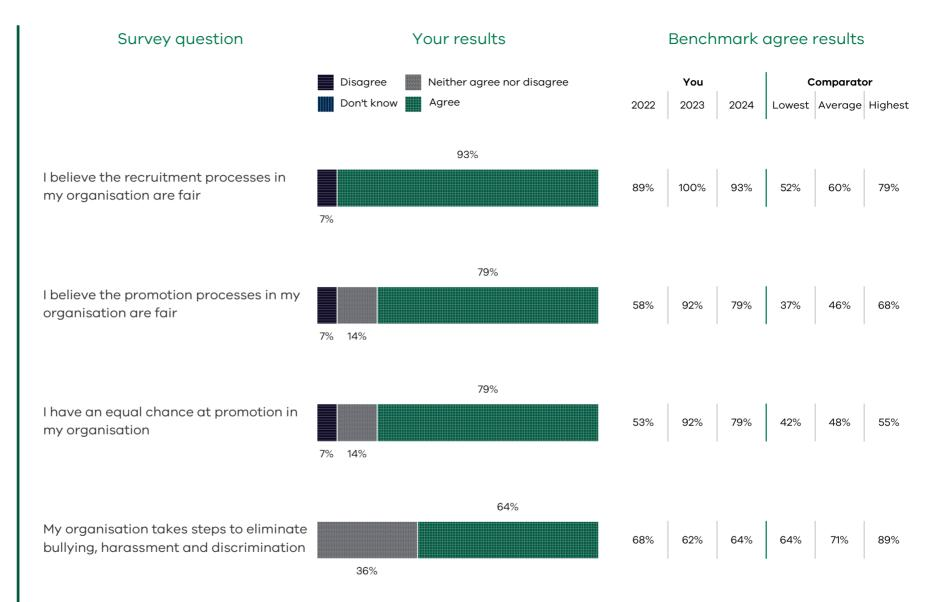
Under 'Your results', see results for each question in descending order by most agreed.

'Agree' combines responses for agree and strongly agree and 'Disagree' combines responses for disagree and strongly disagree.

Under 'Benchmark results', compare your comparator groups overall, lowest and highest scores with your own.

Example

93% of your staff who did the survey agreed or strongly agreed with 'I believe the recruitment processes in my organisation are fair'.



Collaboration

What is this

This shows how well the workgroups in your organisation work together and share information.

Why this is important

Improving these results can improve the cohesiveness of your organisation and allow for greater intra-organisational collaboration.

How to read this

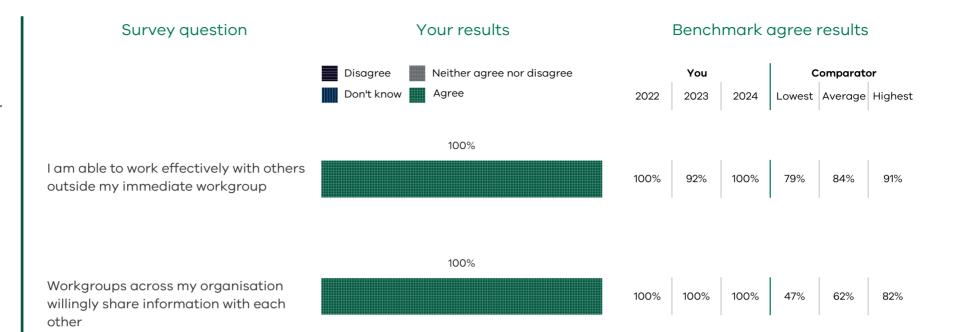
Under 'Your results', see results for each question in descending order by most agreed.

'Agree' combines responses for agree and strongly agree and 'Disagree' combines responses for disagree and strongly disagree.

Under 'Benchmark results', compare your comparator groups overall, lowest and highest scores with your own.

Example

100% of your staff who did the survey agreed or strongly agreed with 'I am able to work effectively with others outside my immediate workgroup'.



Safety climate 1 of 2

What is this

This is how well staff feel your organisation supports safety at work.

Why this is important

A safe workplace is a key outcome of Leading the way and the Victorian public sector mental health and wellbeing charter.

How to read this

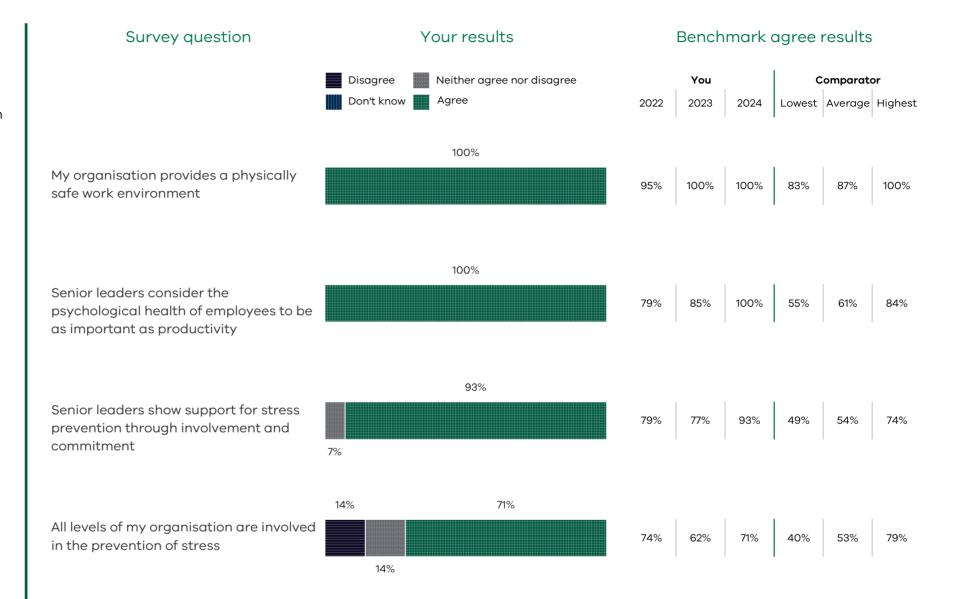
Under 'Your results', see results for each question in descending order by most agreed.

'Agree' combines responses for agree and strongly agree and 'Disagree' combines responses for disagree and strongly disagree.

Under 'Benchmark results', compare your comparator groups overall, lowest and highest scores with your own.

Example

100% of your staff who did the survey agreed or strongly agreed with 'Senior leaders consider the psychological health of employees to be as important as productivity'.





Safety climate 2 of 2

What is this

This is how well staff feel your organisation supports safety at work.

Why this is important

A safe workplace is a key outcome of Leading the way and the Victorian public sector mental health and wellbeing charter.

How to read this

Under 'Your results', see results for each question in descending order by most agreed.

'Agree' combines responses for agree and strongly agree and 'Disagree' combines responses for disagree and strongly disagree.

Under 'Benchmark results', compare your comparator groups overall, lowest and highest scores with your own.

Example

71% of your staff who did the survey agreed or strongly agreed with 'My organisation has effective procedures in place to support employees who may experience stress'.

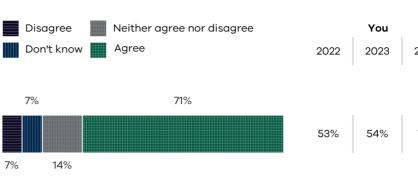
Survey question

Disagree Agree Don't know

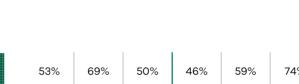
My organisation has effective procedures in place to support employees who may experience stress

In my workplace, there is good communication about psychological safety issues that affect me

Your results







Benchmark agree results

Comparator

Lowest Average Highest

People matter survey

2024

Have your say

Overview

Result summary

Report overview

- · About your report
- Privacy and anonymity
- Survey's theoretical framework
- Your comparator group
- Your response rate

People outcomes

- Scorecard: engagement index
- Engagement
- Scorecard: satisfaction, stress, intention to stay, inclusion
- Satisfaction
- Work-related stress levels
- Work-related stress causes
- Intention to stay

Key differences

- Highest scoring
- Lowest scoring
- Most improved
- Most declined
- Biggest positive difference from your comparator
- Biggest negative difference from your comparator

Taking action

 Taking action questions

Detailed results

Senior leadership

 Senior leadership questions

Organisational climate

- Scorecard
- Organisational integrity
- Collaboration
- Safety climate

Workgroup climate

- Scorecard
- Quality service delivery
- Innovation
- Workgroup support
- Safe to speak up

Job and manager factors

Scorecard

Inclusion

Scorecard:

Bullvina

Scorecard: emotional

negative behaviour

Sexual harassment

Discrimination

Violence and

agaression

effects of work

- Manager leadership
- Manager support
- Workload
- Learning and development
- · Job enrichment
- Meaningful work
- Flexible working

Public sector values

- Scorecard
- Responsiveness
- Integrity
- Impartiality
- Accountability
- Respect
- Leadership
- Human rights

Topical questions

 Questions on topical issues including understanding the charter of human right and providing frank and impartial advice

Scorecard

What is this

This scorecard provides overall results for each factor in the workgroup climate part of the survey's theoretical framework.

Why this is important

This page shows which factors are performing well and which factors you can look to improve.

How to read this

Each label represents a group of questions in the survey about workgroup climate.

Each result is the overall percentage of positive responses for your organisation,

comparator and public sector.

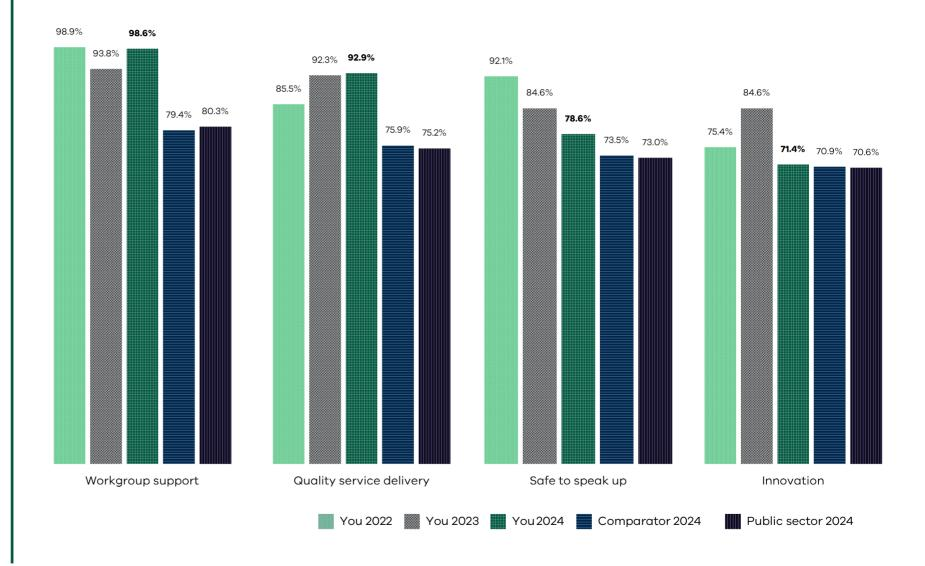
Example

In 2024:

 98.6% of your staff who did the survey responded positively to questions about Workgroup support.

Compared to:

• 79.4% of staff in your comparator group and 80.3% of staff across the public sector.





Quality service delivery

What is this

This is how well workgroups in your organisation operate to deliver quality services.

Why this is important

The public sector must provide highquality services in a timely way to meet the needs of Victorians.

Workgroups need to be motivated, make impartial decisions and have clear accountabilities.

How to read this

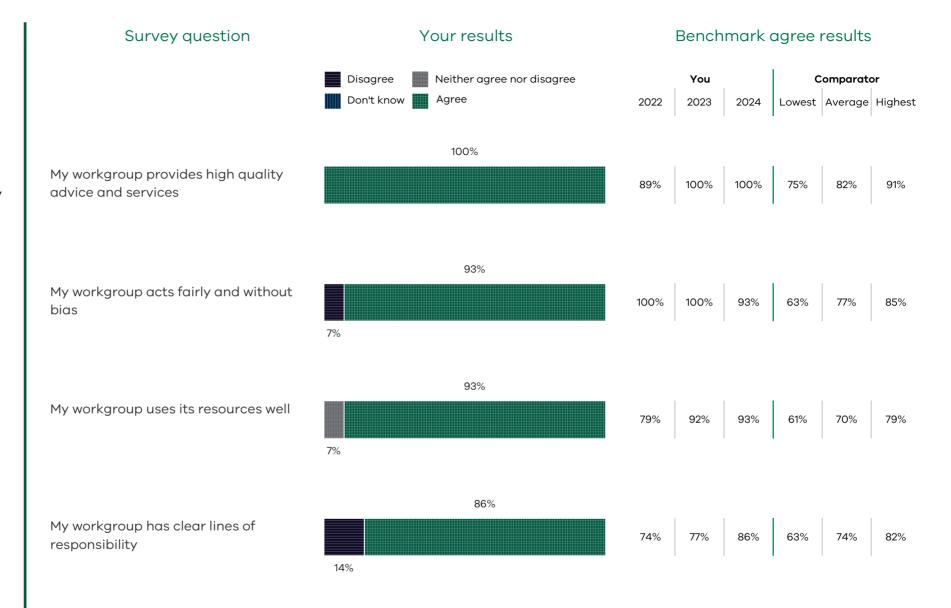
Under 'Your results', see results for each question in descending order by most agreed.

'Agree' combines responses for agree and strongly agree and 'Disagree' combines responses for disagree and strongly disagree.

Under 'Benchmark results', compare your comparator groups overall, lowest and highest scores with your own.

Example

100% of your staff who did the survey agreed or strongly agreed with 'My workgroup provides high quality advice and services'.



Innovation

What is this

This is how well staff feel their workgroup innovates its operations.

Why this is important

Innovation can reduce costs, create public value and lead to higher quality services.

How to read this

Under 'Your results', see results for each question in descending order by most agreed.

'Agree' combines responses for agree and strongly agree and 'Disagree' combines responses for disagree and strongly disagree.

Under 'Benchmark results', compare your comparator groups overall, lowest and highest scores with your own.

Example

71% of your staff who did the survey agreed or strongly agreed with 'My workgroup is quick to respond to opportunities to do things better'.

Survey question Your results Benchmark agree results Neither agree nor disagree Disagree You Comparator Don't know 2023 Lowest Average Highest 71% My workgroup encourages employee creativity 21% 71% My workgroup is quick to respond to opportunities to do things better 14% 14% 71% My workgroup learns from failures and mistakes

21%

Workgroup support 1 of 2

What is this

This is how well staff feel people work together and support each other in your organisation.

Why this is important

Collaboration can lead to higher team satisfaction, performance and effectiveness.

How to read this

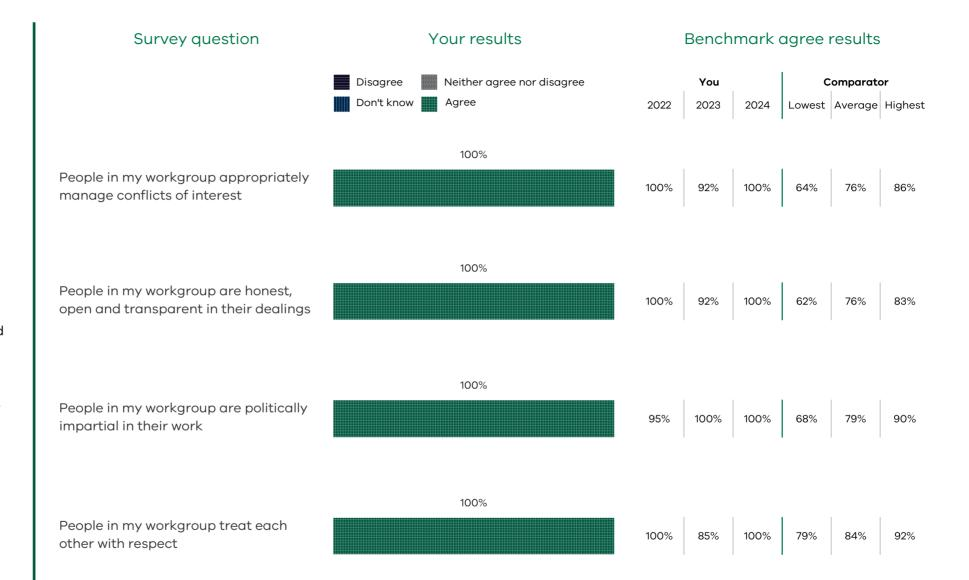
Under 'Your results', see results for each question in descending order by most agreed.

'Agree' combines responses for agree and strongly agree and 'Disagree' combines responses for disagree and strongly disagree.

Under 'Benchmark results', compare your comparator groups overall, lowest and highest scores with your own.

Example

100% of your staff who did the survey agreed or strongly agreed with 'People in my workgroup treat each other with respect'.





Workgroup support 2 of 2

What is this

This is how well staff feel people work together and support each other in your organisation.

Why this is important

Collaboration can lead to higher team satisfaction, performance and effectiveness.

How to read this

Under 'Your results', see results for each question in descending order by most agreed.

'Agree' combines responses for agree and strongly agree and 'Disagree' combines responses for disagree and strongly disagree.

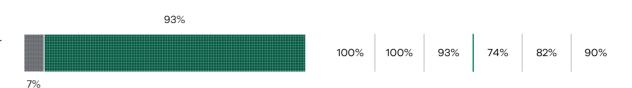
Under 'Benchmark results', compare your comparator groups overall, lowest and highest scores with your own.

Example

93% of your staff who did the survey agreed or strongly agreed with 'People in my workgroup work together effectively to get the job done'.

Survey question Your results Benchmark agree results Disagree Neither agree nor disagree You Comparator Don't know Agree 2022 2023 2024 Lowest Average Highest

People in my workgroup work together effectively to get the job done



Safe to speak up

What is this

This is how freely and confidently staff feel they can talk about issues without fear of retribution.

Why this is important

Organisations with psychologically safe cultures empower staff to report negative behaviour and integrity issues.

How to read this

Under 'Your results', see results for each question in descending order by most agreed.

'Agree' combines responses for agree and strongly agree and 'Disagree' combines responses for disagree and strongly disagree.

Under 'Benchmark results', compare your comparator groups overall, lowest and highest scores with your own.

Example

86% of your staff who did the survey agreed or strongly agreed with 'I feel safe to challenge inappropriate behaviour at work'.

Survey question

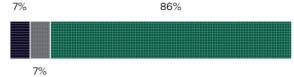
Neither agree nor disagree Disagree Don't know

Your results

Benchmark agree results

You			Comparator		
2022	2023	2024	Lowest	Average	Highest



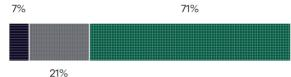






People in my workgroup are able to bring up problems and tough issues

behaviour at work



100% 85% 71% 63%

People matter survey

2024

Have your say

Overview

Result summary

Report overview

- · About your report
- Privacy and anonymity
- Survey's theoretical framework
- Your comparator group
- Your response rate

People outcomes

- Scorecard: engagement index
- Engagement
- Scorecard: satisfaction, stress, intention to stay, inclusion
- Satisfaction
- Work-related stress levels
- Work-related stress causes
- · Intention to stay

- InclusionScorecard: emotional
- effects of workScorecard:negative behaviour
- Bullying
- Sexual harassment
- Discrimination
- Violence and aggression

Key differences

- Highest scoring
- Lowest scoring
- Most improved
- Most declined
- Biggest positive difference from your comparator
- Biggest negative difference from your comparator

Taking action

 Taking action questions

Detailed results

Senior leadership

 Senior leadership questions

Organisational climate

- Scorecard
- Organisational integrity
- Collaboration
- Safety climate

Workgroup climate

- Scorecard
- Quality service delivery
- Innovation
- Workgroup support
- Safe to speak up

Job and manager factors

- Scorecard
- Manager leadership
- Manager support
- Workload
- Learning and development
- · Job enrichment
- Meaningful work
- Flexible working

Public sector values

- Scorecard
- Responsiveness
- Integrity
- Impartiality
- Accountability
- Respect
- Leadership
- Human rights

Topical questions

 Questions on topical issues including understanding the charter of human right and providing frank and impartial advice

Scorecard 1 of 2

What is this

This scorecard provides overall results for each job and manager factor in the survey's theoretical framework.

Why this is important

This page shows which factors are performing well and which factors you can look to improve.

How to read this

Each label represents a group of questions in the survey about job and manager factors.

Each result is the overall percentage of positive responses for your organisation, comparator and public sector.

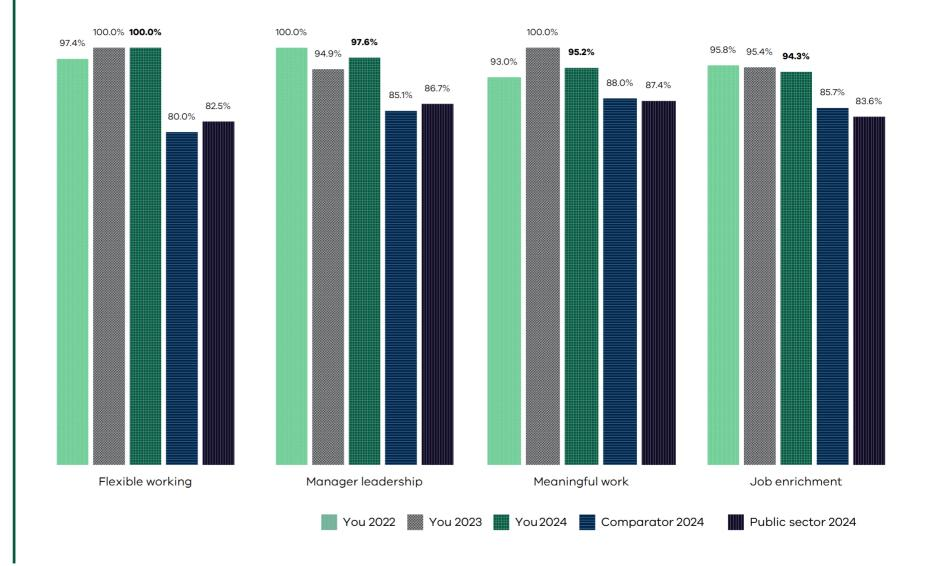
Example

In 2024:

 100.0% of your staff who did the survey responded positively to questions about Flexible working.

Compared to:

 80.0% of staff in your comparator group and 82.5% of staff across the public sector.





Scorecard 2 of 2

What is this

This scorecard provides overall results for each job and manager factor in the survey's theoretical framework.

Why this is important

This page shows which factors are performing well and which factors you can look to improve.

How to read this

Each label represents a group of questions in the survey about job and manager factors.

Each result is the overall percentage of positive responses for your organisation, comparator and public sector.

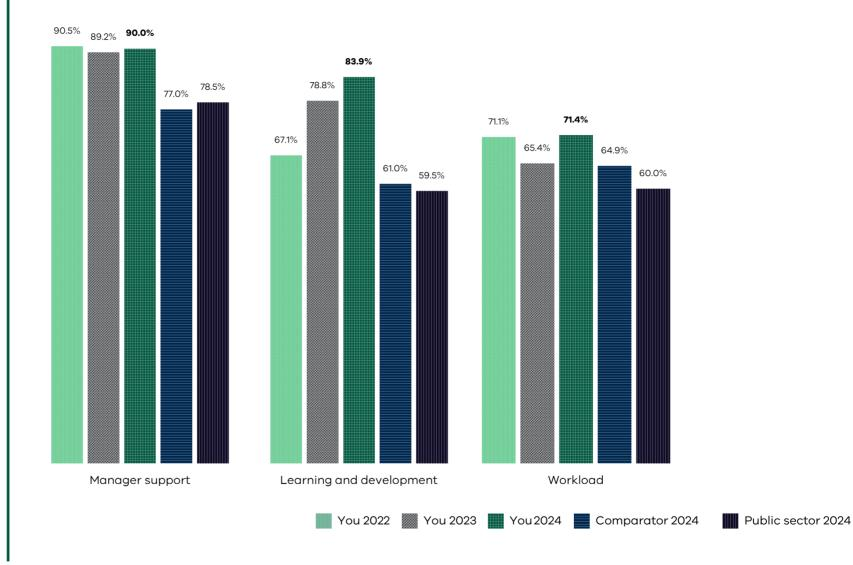
Example

In 2024:

 90.0% of your staff who did the survey responded positively to questions about Manager support.

Compared to:

• 77.0% of staff in your comparator group and 78.5% of staff across the public sector.



Manager leadership

What is this

This is how well staff perceive their direct managers lead.

Why this is important

Great managers can foster the right environment for staff engagement.

They can act as role models for your organisation's strategy and values.

How to read this

Under 'Your results', see results for each question in descending order by most agreed.

'Agree' combines responses for agree and strongly agree and 'Disagree' combines responses for disagree and strongly disagree.

Under 'Benchmark results', compare your comparator groups overall, lowest and highest scores with your own.

Example

100% of your staff who did the survey agreed or strongly agreed with 'My manager models my organisation's values'.







Manager support 1 of 2

What is this

This is how supported staff feel by their direct manager.

Why this is important

Supportive managers can give staff clarity, appreciation and positive feedback and coaching.

This can lead to higher satisfaction, performance and capacity to do work.

How to read this

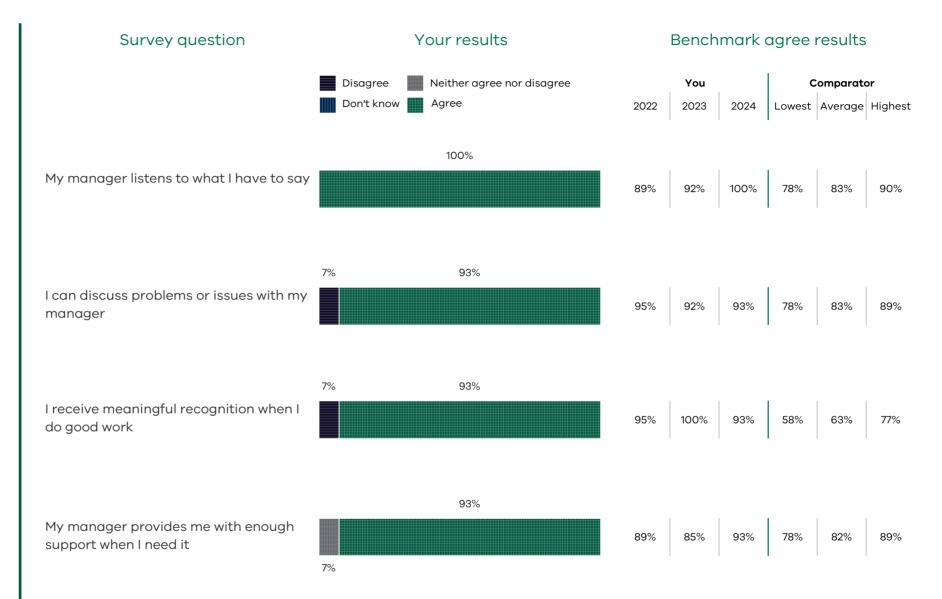
Under 'Your results', see results for each question in descending order by most agreed.

'Agree' combines responses for agree and strongly agree and 'Disagree' combines responses for disagree and strongly disagree.

Under 'Benchmark results', compare your comparator groups overall, lowest and highest scores with your own.

Example

100% of your staff who did the survey agreed or strongly agreed with 'My manager listens to what I have to say'.







Manager support 2 of 2

What is this

This is how supported staff feel by their direct manager.

Why this is important

Supportive managers can give staff clarity, appreciation and positive feedback and coaching.

This can lead to higher satisfaction, performance and capacity to do work.

How to read this

Under 'Your results', see results for each question in descending order by most agreed.

'Agree' combines responses for agree and strongly agree and 'Disagree' combines responses for disagree and strongly disagree.

Under 'Benchmark results', compare your comparator groups overall, lowest and highest scores with your own.

Example

71% of your staff who did the survey agreed or strongly agreed with 'My manager gives me feedback that helps me improve my performance'.

Survey question

My manager gives me feedback that

helps me improve my performance

Disagree Neither agree nor disagree Don't know Agree

Your results

Benchmark agree results

You			Comparator			
	2022	2023	2024	Lowest	Average	Highes

71%



			1	1	
84%	77%	71%	68%	74%	83%

Workload

What is this

This is how staff feel about workload and time pressure.

Why this is important

Workload and time pressure are the most prominent causes of work-related stress.

How to read this

Under 'Your results', see results for each question in descending order by most agreed.

'Agree' combines responses for agree and strongly agree and 'Disagree' combines responses for disagree and strongly disagree.

Under 'Benchmark results', compare your comparator groups overall, lowest and highest scores with your own.

Example

71% of your staff who did the survey agreed or strongly agreed with 'The workload I have is appropriate for the job that I do'.

Survey question Your results Benchmark agree results Neither agree nor disagree Disagree You Comparator Agree 2023 Lowest Average Highest 14% 71% I have enough time to do my job effectively 14% 21% 71% The workload I have is appropriate for the job that I do

7%

Learning and development

What is this

This is how well staff feel they can learn and grow in your organisation.

Why this is important

Good learning and career development can build engagement, efficiency and capability in organisations. It may also help staff retention.

How to read this

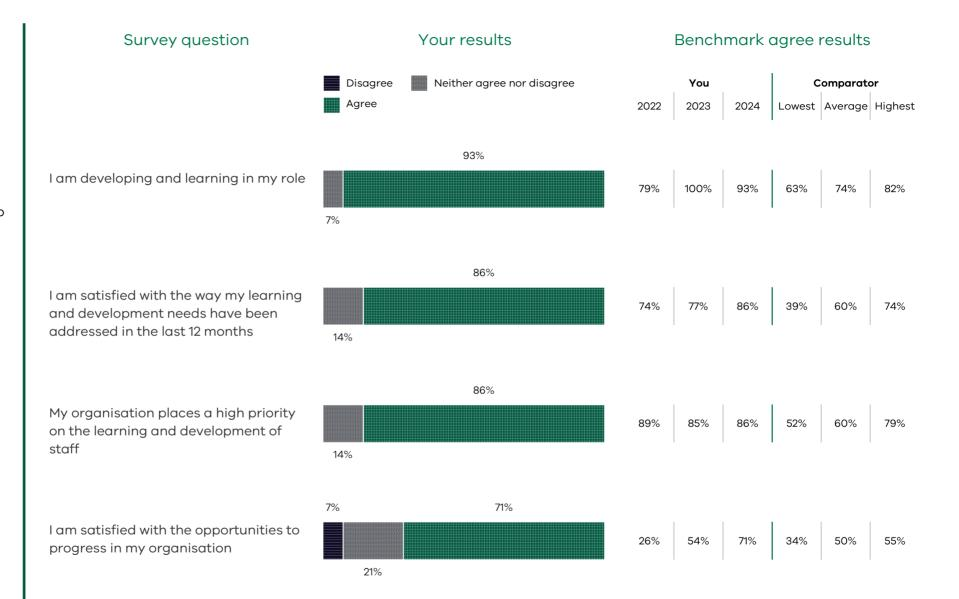
Under 'Your results', see results for each question in descending order by most agreed.

'Agree' combines responses for agree and strongly agree and 'Disagree' combines responses for disagree and strongly disagree.

Under 'Benchmark results', compare your comparator groups overall, lowest and highest scores with your own.

Example

93% of your staff who did the survey agreed or strongly agreed with 'I am developing and learning in my role'.







Job enrichment 1 of 2

What is this

This is how staff feel about their autonomy at work and role clarity.

Why this is important

Job enrichment is one of the main drivers of employee engagement and workplace wellbeing.

How to read this

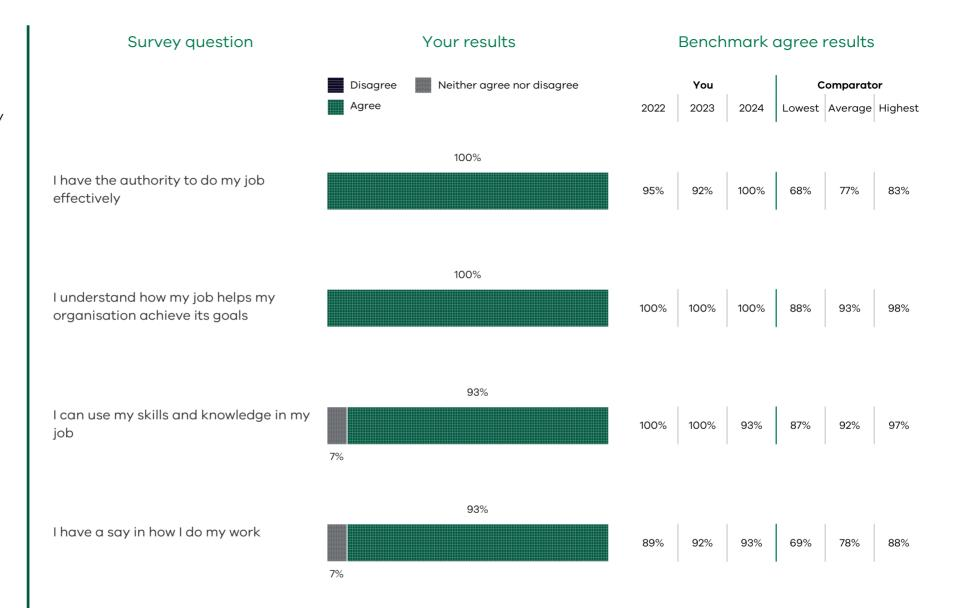
Under 'Your results', see results for each question in descending order by most agreed.

'Agree' combines responses for agree and strongly agree and 'Disagree' combines responses for disagree and strongly disagree.

Under 'Benchmark results', compare your comparator groups overall, lowest and highest scores with your own.

Example

100% of your staff who did the survey agreed or strongly agreed with 'I understand how my job helps my organisation achieve its goals'.





Job enrichment 2 of 2

What is this

This is how staff feel about their autonomy at work and role clarity.

Why this is important

Job enrichment is one of the main drivers of employee engagement and workplace wellbeing.

How to read this

Under 'Your results', see results for each question in descending order by most agreed.

'Agree' combines responses for agree and strongly agree and 'Disagree' combines responses for disagree and strongly disagree.

Under 'Benchmark results', compare your comparator groups overall, lowest and highest scores with your own.

Example

86% of your staff who did the survey agreed or strongly agreed with 'I clearly understand what I am expected to do in this job'.





Meaningful work

What is this

This is how staff feel about their contribution and how worthwhile their work is.

Why this is important

Staff who feel their work is meaningful can help achieve individual, team and organisational outcomes.

How to read this

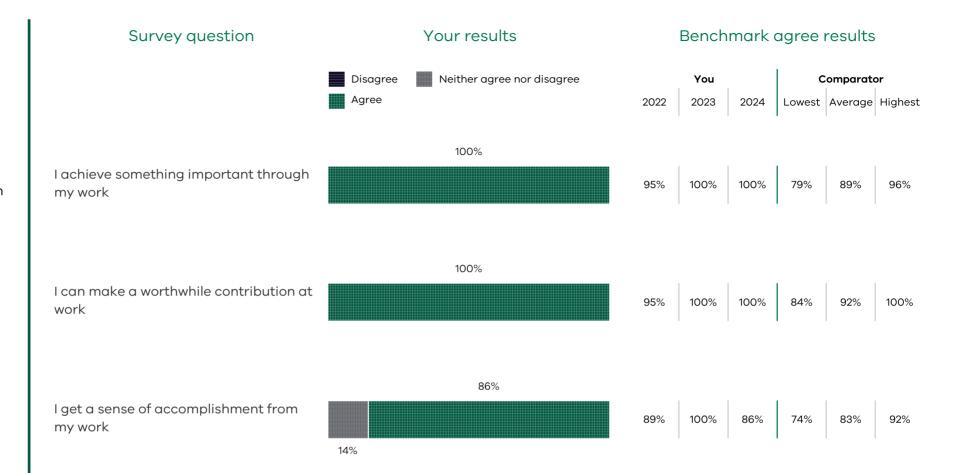
Under 'Your results', see results for each question in descending order by most agreed.

'Agree' combines responses for agree and strongly agree and 'Disagree' combines responses for disagree and strongly disagree.

Under 'Benchmark results', compare your comparator groups overall, lowest and highest scores with your own.

Example

100% of your staff who did the survey agreed or strongly agreed with 'I can make a worthwhile contribution at work'.







Flexible working

What is this

This is how well your organisation supports staff to work flexibly.

Why this is important

Supporting flexible working can improve employee wellbeing.

How to read this

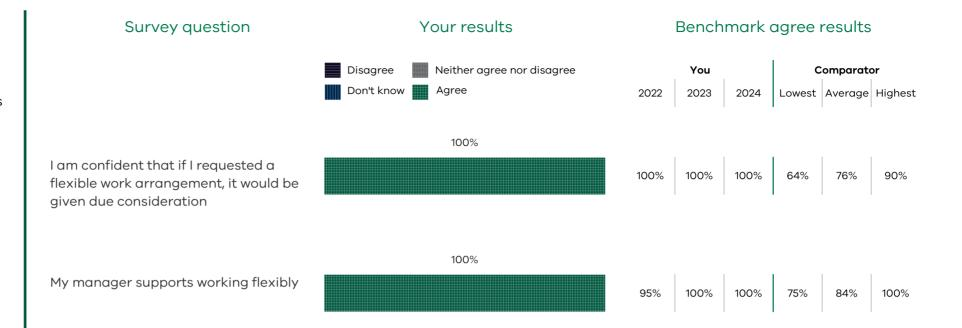
Under 'Your results', see results for each question in descending order by most agreed.

'Agree' combines responses for agree and strongly agree and 'Disagree' combines responses for disagree and strongly disagree.

Under 'Benchmark results', compare your comparator groups overall, lowest and highest scores with your own.

Example

100% of your staff who did the survey agreed or strongly agreed with 'I am confident that if I requested a flexible work arrangement, it would be given due consideration'.





People matter survey

2024

Have your say

Overview

Result summary

Report overview

- · About your report
- Privacy and anonymity
- Survey's theoretical framework
- Your comparator group
- Your response rate

People outcomes

- Scorecard: engagement index
- Engagement
- Scorecard: satisfaction, stress, intention to stay, inclusion
- Satisfaction
- Work-related stress levels
- Work-related stress causes
- · Intention to stay

Inclusion

- Scorecard: emotional effects of work
- Scorecard:
 negative behaviour
- BullyingSexual harassment
- Discrimination
- Violence and aggression

Key differences

- · Highest scoring
- Lowest scoring
- Most improved
- Most declined
- Biggest positive difference from your comparator
- Biggest negative difference from your comparator

Taking action

 Taking action questions

Detailed results

Senior leadership

 Senior leadership questions

Organisational climate

- Scorecard
- Organisational integrity
- Collaboration
- Safety climate

Workgroup climate

- Scorecard
- Quality service delivery
- Innovation
- Workgroup support
- Safe to speak up

Job and manager factors

- Scorecard
- Manager leadership
- Manager support
- Workload
- Learning and development
- Job enrichment
- Meaningful work
- Flexible working

Public sector values

- Scorecard
- Responsiveness
- Integrity
- Impartiality
- Accountability
- Respect
- Leadership
- Human rights

Topical questions

 Questions on topical issues including understanding the charter of human right and providing frank and impartial advice

Scorecard 1 of 2

What is this

This is a set of 7 values that form the basis for the professional and ethical conduct of everyone who works in the public sector.

Why this is important

There's a strong link between workplace culture and how staff perceive their organisation lives the public sector values.

How to read this

Each label represents a group of questions in the survey about public sector values.

Each result is the overall percentage of positive responses for your organisation, comparator and public sector.

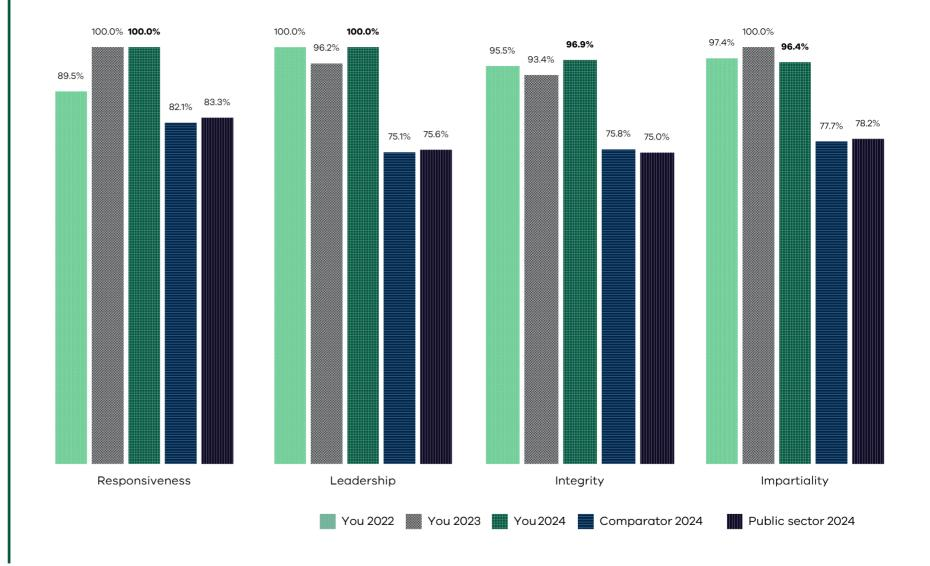
Example

In 2024:

 100.0% of your staff who did the survey responded positively to questions about Leadership.

Compared to:

 75.1% of staff in your comparator group and 75.6% of staff across the public sector.





Scorecard 2 of 2

What is this

This is a set of 7 values that form the basis for the professional and ethical conduct of everyone who works in the public sector.

Why this is important

There's a strong link between workplace culture and how staff perceive their organisation lives the public sector values.

How to read this

Each label represents a group of questions in the survey about public sector values.

Each result is the overall percentage of positive responses for your organisation, comparator and public sector.

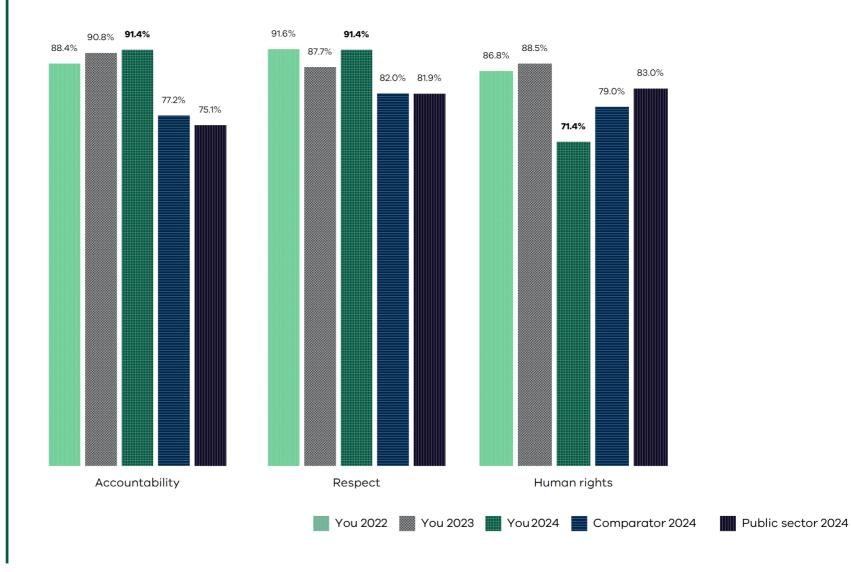
Example

In 2024:

 91.4% of your staff who did the survey responded positively to questions about Accountability.

Compared to:

 77.2% of staff in your comparator group and 75.1% of staff across the public sector.





Responsiveness

What is this

This is how responsive your staff feel they are to the community.

Why this is important

Staff need to feel they can adapt to the changing demands and circumstances of our clients and stakeholders.

advice and services

How to read this

Under 'Your results', see results for each question in descending order by most agreed.

'Agree' combines responses for agree and strongly agree and 'Disagree' combines responses for disagree and strongly disagree.

Under 'Benchmark results', compare your comparator groups overall, lowest and highest scores with your own.

Example

100% of your staff who did the survey agreed or strongly agreed with 'My workgroup provides high quality advice and services'.

Survey question Your results Benchmark agree results Disagree Neither agree nor disagree Don't know Agree Agree 2022 2023 2024 Lowest Average Highest 100% My workgroup provides high quality





Integrity 1 of 2

What is this

Integrity is being honest and transparent, conducting ourselves properly and using our powers responsibly.

Why this is important

The Victorian community needs high trust in how everyone in the public sector works and what they do.

How to read this

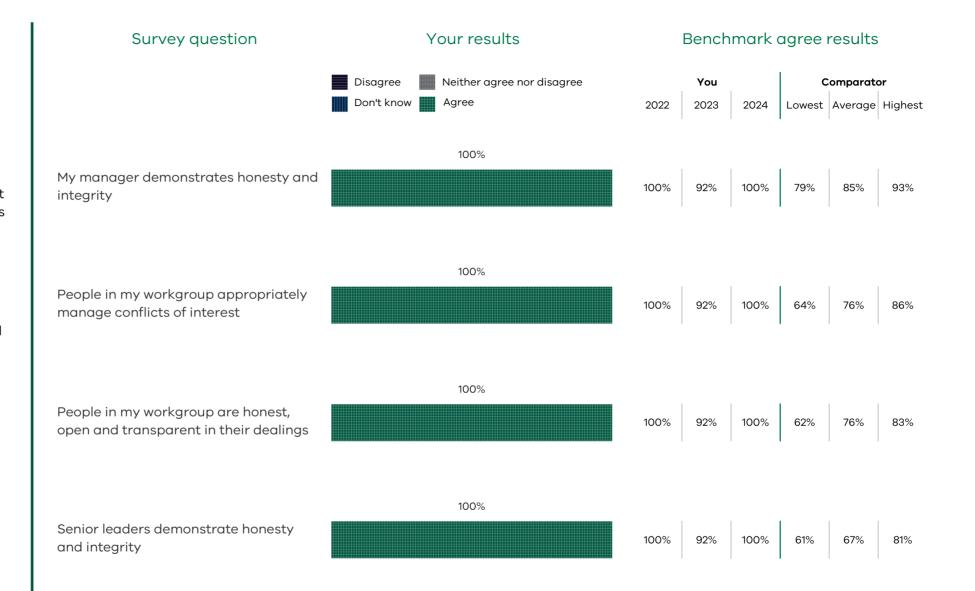
Under 'Your results', see results for each question in descending order by most agreed.

'Agree' combines responses for agree and strongly agree and 'Disagree' combines responses for disagree and strongly disagree.

Under 'Benchmark results', compare your comparator groups overall, lowest and highest scores with your own.

Example

100% of your staff who did the survey agreed or strongly agreed with 'People in my workgroup are honest, open and transparent in their dealings'.





Integrity 2 of 2

What is this

Integrity is being honest and transparent, conducting ourselves properly and using our powers responsibly.

Why this is important

The Victorian community needs high trust in how everyone in the public sector works and what they do.

How to read this

Under 'Your results', see results for each question in descending order by most agreed.

'Agree' combines responses for agree and strongly agree and 'Disagree' combines responses for disagree and strongly disagree.

Under 'Benchmark results', compare your comparator groups overall, lowest and highest scores with your own.

Example

100% of your staff who did the survey agreed or strongly agreed with 'My organisation is committed to earning a high level of public trust'.



Impartiality

What is this

Impartiality is how your staff feel an organisation makes informed decisions and provides stable advice on merit, without bias, favouritism or self interest.

Why this is important

We all have an obligation to be impartial and make objective and fair decisions that are open to scrutiny.

How to read this

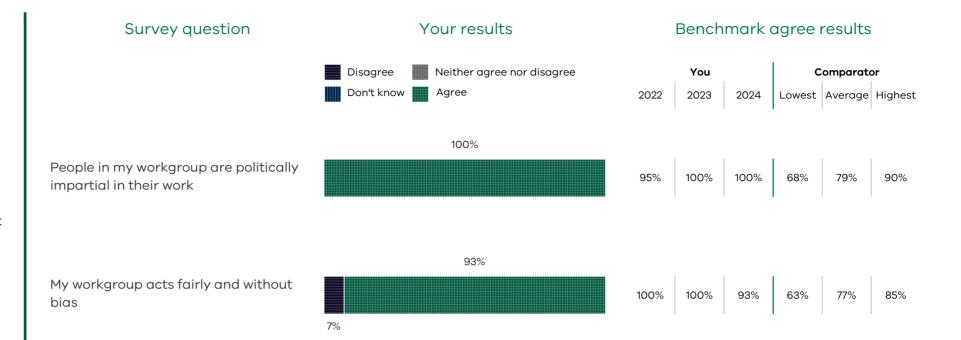
Under 'Your results', see results for each question in descending order by most agreed.

'Agree' combines responses for agree and strongly agree and 'Disagree' combines responses for disagree and strongly disagree.

Under 'Benchmark results', compare your comparator groups overall, lowest and highest scores with your own.

Example

100% of your staff who did the survey agreed or strongly agreed with 'People in my workgroup are politically impartial in their work'.



Accountability 1 of 2

What is this

Accountability is if your staff feel they work to clear objectives in a transparent manner and can accept responsibility for decisions.

Why this is important

As we all make decisions on behalf of Victorians, we must be accountable in the resources we use.

How to read this

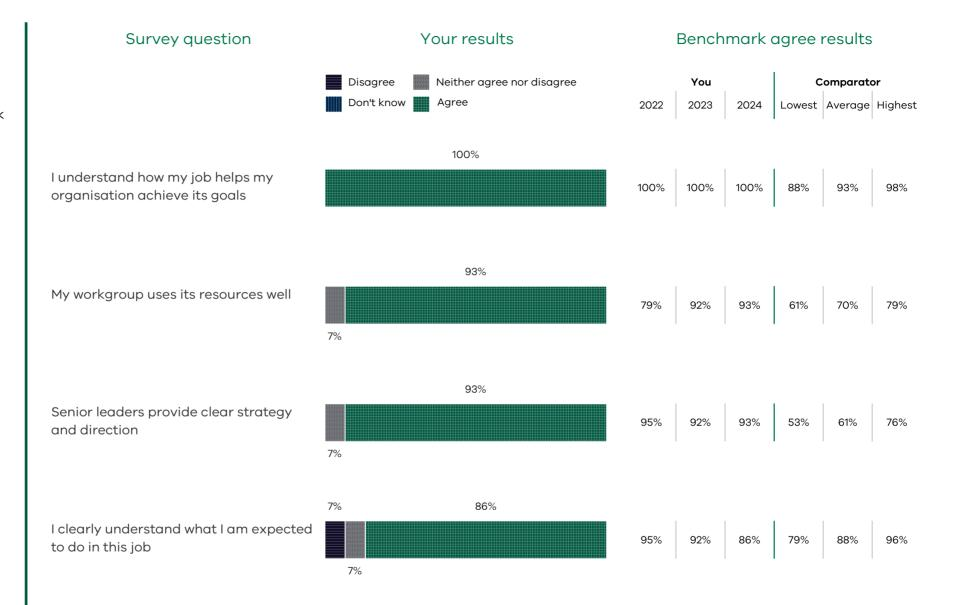
Under 'Your results', see results for each question in descending order by most agreed.

'Agree' combines responses for agree and strongly agree and 'Disagree' combines responses for disagree and strongly disagree.

Under 'Benchmark results', compare your comparator groups overall, lowest and highest scores with your own.

Example

100% of your staff who did the survey agreed or strongly agreed with 'I understand how my job helps my organisation achieve its goals'.





Accountability 2 of 2

What is this

Accountability is if your staff feel they work to clear objectives in a transparent manner and can accept responsibility for decisions.

Why this is important

As we all make decisions on behalf of Victorians, we must be accountable in the resources we use.

How to read this

Under 'Your results' see results for each question in descending order by most agreed.

'Agree' combines responses for agree and strongly agree and 'Disagree' combines responses for disagree and strongly disagree.

Under 'Benchmark results', compare your comparator groups overall, lowest and highest scores with your own.

Example

86% of your staff who did the survey agreed or strongly agreed with 'My workgroup has clear lines of responsibility'.

Survey question

My workgroup has clear lines of responsibility

Your results

86%



14%



Benchmark agree results

You			Comparator		
2022	2023	2024	Lowest	Average	Highes
			ı		
74%	77%	86%	63%	74%	82%

Respect 1 of 2

What is this

Respect is how your staff feel they're treated in the workplace and community.

Why this is important

All staff need to treat their colleagues and Victorians with respect.

How to read this

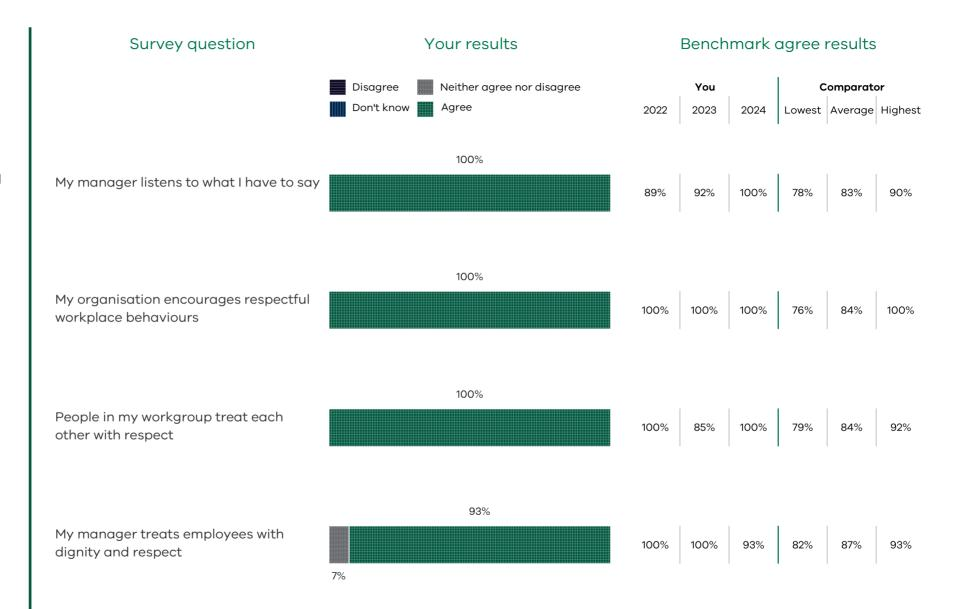
Under 'Your results', see results for each question in descending order by most agreed.

'Agree' combines responses for agree and strongly agree and 'Disagree' combines responses for disagree and strongly disagree.

Under 'Benchmark results', compare your comparator groups overall, lowest and highest scores with your own.

Example

100% of your staff who did the survey agreed or strongly agreed with 'People in my workgroup treat each other with respect'.



Respect 2 of 2

What is this

Respect is how your staff feel they're treated in the workplace and community.

Why this is important

All staff need to treat their colleagues and Victorians with respect.

How to read this

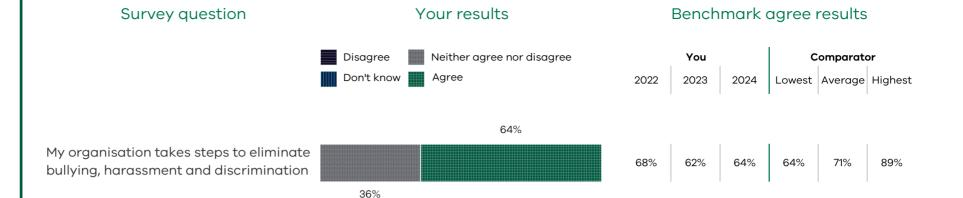
Under 'Your results', see results for each question in descending order by most agreed.

'Agree' combines responses for agree and strongly agree and 'Disagree' combines responses for disagree and strongly disagree.

Under 'Benchmark results', compare your comparator groups overall, lowest and highest scores with your own.

Example

64% of your staff who did the survey agreed or strongly agreed with 'My organisation takes steps to eliminate bullying, harassment and discrimination'.



Leadership

What is this

Leadership is how your staff feel an organisation implements and promotes the public sector values.

Why this is important

Good leadership plays a role in the development of workplace culture.

It also gives Victorians confidence that staff in the public sector behave to a high

How to read this

standard.

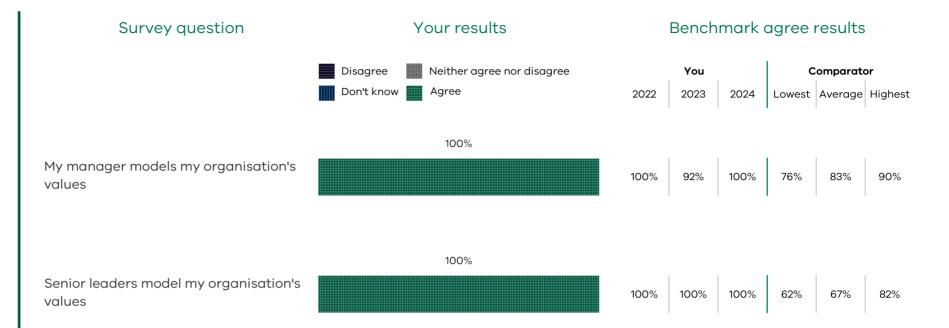
Under 'Your results', see results for each question in descending order by most agreed.

'Agree' combines responses for agree and strongly agree and 'Disagree' combines responses for disagree and strongly disagree.

Under 'Benchmark results', compare your comparator groups overall, lowest and highest scores with your own.

Example

100% of your staff who did the survey agreed or strongly agreed with 'My manager models my organisation's values'.



Human rights

What is this

Human rights is how your staff feel their organisation upholds basic human rights.

Why this is important

Using the Victorian Charter of Human Rights, organisations must consider human rights in how they work and act.

How to read this

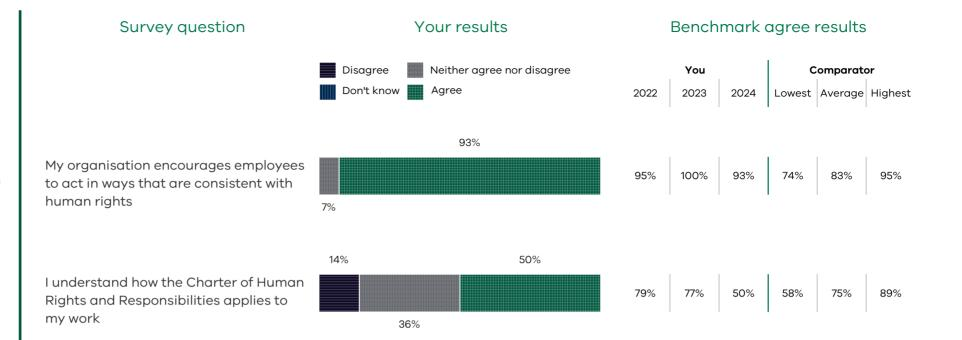
Under 'Your results', see results for each question in descending order by most agreed.

'Agree' combines responses for agree and strongly agree and 'Disagree' combines responses for disagree and strongly disagree.

Under 'Benchmark results', compare your comparator groups overall, lowest and highest scores with your own.

Example

93% of your staff who did the survey agreed or strongly agreed with 'My organisation encourages employees to act in ways that are consistent with human rights'.



People matter survey

2024

Have your say

Overview

Result summary

Report overview

- · About your report
- Privacy and anonymity
- Survey's theoretical framework
- Your comparator group
- Your response rate

People outcomes

- Scorecard: engagement index
- Engagement
- Scorecard: satisfaction, stress, intention to stay, inclusion
- Satisfaction
- Work-related stress levels
- Work-related stress causes
- · Intention to stay

Key differences

- Highest scoring
- Lowest scoring
- Most improvedMost declined
- Biggest positive difference from your comparator
- Biggest negative difference from your comparator

Taking action

 Taking action questions

Detailed results

Senior leadership

 Senior leadership questions

Organisational climate

- Scorecard
- Organisational integrity
- Collaboration
- Safety climate

Workgroup climate

- Scorecard
- Quality service delivery
- Innovation
- Workgroup support
- Safe to speak up

Job and manager factors

Scorecard

Inclusion

Scorecard:

Bullvina

Scorecard: emotional

negative behaviour

Sexual harassment

Discrimination

Violence and

agaression

effects of work

- Manager leadership
- Manager support
- Workload
- Learning and development
- Job enrichment
- Meaningful work
- Flexible working

Public sector values

- Scorecard
- Responsiveness
- Integrity
- Impartiality
- Accountability
- Respect
- Leadership
- Human rights

Topical questions

 Questions on topical issues including understanding the charter of human right and providing frank and impartial advice

Topical questions

Topical questions

What is this

This is a group of survey questions that don't fit into our existing factor groups.

Why this is important

Answers to these questions provide useful information to help you understand your employees.

How to read this

Under 'Your results', see results for each question in descending order by most agreed.

'Agree' combines responses for agree and strongly agree and 'Disagree' combines responses for disagree and strongly disagree.

Under 'Benchmark results', compare your comparator groups overall, lowest and highest scores with your own.

Example

100% of your staff who did the survey agreed or strongly agreed with I am proud to work in the public sector'.

Survey question Your results Benchmark agree results Disagree Neither agree nor disagree You Comparator Don't know 2023 Lowest Average Highest 2022 100% I am proud to work in the public sector asked 93% Lunderstand how the Code of Conduct Not for Victorian public sector employees asked applies to my work 7% 86% I am confident that if I requested to go Not on secondment to support urgent asked

government work, it would be given due consideration







vpsc.vic.gov.au/peoplemattersurvey