





People matter survey



Have your say

Report overview

Overview

- About your report Privacy and
- anonymity
- Survey's theoretical
- framework Your comparator
- group
- Your response rate
 - Work-related stress levels
 - Work-related stress causes

Result summary

People outcomes

engagement index

satisfaction, stress,

intention to stay,

Scorecard:

Engagement

Scorecard:

inclusion

Satisfaction

Intention to stay

- **Key differences**
- Highest scoring
- Scorecard: emotional Lowest scoring
 - Biggest positive difference from
 - comparator Biggest negative
 - difference from
 - comparator

- **Taking action**
- Taking action questions

Detailed results

Senior leadership

 Senior leadership auestions

Organisational

- climate
- Scorecard
- Organisational integrity
- Collaboration
- Safety climate

- Workgroup climate
- Scorecard
- Quality service delivery
- Innovation
- Workgroup support
- Safe to speak up
- Workload

factors

Scorecard

Learning and

Inclusion

Scorecard:

Bullying

effects of work

negative behaviour

Sexual harassment

Discrimination

Violence and

aggression

development

Job and manager

Manager leadership

Manager support

- Job enrichment
- Meaningful work
- Flexible working

- Public sector values
- Scorecard
- Responsiveness
 - Integrity
 - Impartiality
 - Accountability
 - Respect
 - Leadership
- Human rights





About your report

The results in this report help your organisation build a positive workplace culture with integrity that live the public sector values.

Report contents

The visual on the right shows you what sections we've included in this report for your organisation's survey results.

Rounding of percentages

In this report, we round numbers up or down to their nearest whole percentage.

This means some percentages may not add up to 100%.

Survey questions and definitions

Download Survey questions: Survey questions: People matter survey 2023 (DOCX, 83 pages) to see how we asked questions and defined concepts in the 2023 survey

Result summary

People outcomes

- About your report Scorecard: Privacy and
 - engagement index Engagement
- Scorecard: Survey's theoretical
- satisfaction, stress, Your comparator
 - intention to stay, inclusion
 - Satisfaction
 - Work-related stress levels
 - Work-related stress causes
 - Intention to stay

Key differences

- Highest scoring
- Lowest scoring
- Biggest positive difference from comparator
- Biggest negative difference from
- comparator

- **Taking action**
- Taking action questions

Detailed results

Overview

anonymity

framework

• Your response rate

group

Report overview

- Senior leadership
- Senior leadership Scorecard
 - Quality service delivery
 - Innovation
- Organisational

Organisational

integrity

auestions

climate

Scorecard

- Collaboration
- Safety climate

- Workgroup climate

 - Manager leadership
 - Manager support
 - Learning and
 - development



- Responsiveness
 - Integrity
 - Impartiality
- Accountability
- Respect
- Leadership
- Human rights







Inclusion

Scorecard:

Bullying

Scorecard emotional

negative behaviour

Sexual harassment

Discrimination

Violence and

aggression

effects of work

- Workload
 - Job enrichment
 - Meaningful work
 - Flexible working
- Workgroup support Safe to speak up
- Scorecard
- Job and manager factors

Public sector

Privacy and anonymity

To protect you, we:

- use an anonymous survey link and everyone in your organisation receives the same survey link
- de-identify all survey response data provided to your organisation
- don't collect your name, date of birth or employee ID
- don't release employee experience results when fewer than 10 people in a work group have responded to the survey
- don't release employee experience results for demographic groups where organisations have fewer than 30 responses in total
- don't link the free-text comment reporting to any other survey information

Read more in our privacy policy.





Survey's theoretical framework

What this is

The framework provides an overview of the workplace factors and outcomes that the survey measures.

Why this is important

Based on theory and research, the framework focuses on core themes that help guide organisations in creating better workplaces.

We developed the framework in consultation with stakeholders from the public sector and Deakin University.

Our public sector values

The public sector values inform the professional and ethical conduct of everyone who works in the public sector.

As such, these values underpin the theoretical framework of the survey.

There's a strong link between workplace culture and how staff perceive their organisation lives the public sector values.

Senior leadership		ganisation nate	-	Workgroup climate	-	Job and manager	-	Outcomes
 Lead the organisation Set the culture Lead by example Actions influence outcomes 	inte • Safe • Pati clim	anisational egrity ety climate ient safety nate laboration		 Quality service delivery Innovation Workgroup support Safe to speak up 		 Manager leadership Manager support Workload Learning and development Job enrichment Meaningful work Flexible working 		 Engagement Satisfaction Wellbeing – work-related stress Wellbeing – job-related affect Intention to stay Acting on negative behaviours

Inclusion

The public sector values that underpin the framework and all public sector organisations



Responsiveness



Integrity



Impartiality



Accountability



Respect



Leadership











Your comparator group

What this is

This is a list of similar organisations to yours.

We try to make sure they're in the same industry your organisation is in.

Some organisations may not have taken part in the survey previously. This means your comparator group may be different to previous years.

How we use this in your report

In this report, we compare your organisation's survey results to your comparator group's results.

This is so you can compare how your organisation is doing in your industry or to similar organisations.

We refer to your comparator group in this report as 'comparator'.

Breakthrough Victoria Health Purchasing Victoria Launch Victoria Melbourne Market Authority Parliament of Victoria Port of Hastings Corporation Ports Victoria State Trustees Limited V/Line Corporation VETASSESS Victoria Legal Aid Victorian Institute of Teaching Victorian Managed Insurance Authority Victorian Rail Track Corporation

VITS LanguageLink

Yoorrook Justice Commission

Victorian Public Sector Commission



Your response rate

What this is

This is how many staff in your organisation did the survey in 2023.

Why this is important

The higher the response rate, the more your results will reflect how staff feel.

If less than 100 completed the survey, consider how much one person could change your results.

For example, if only 25 people did the survey, 1 person would account for 4% of any result.

In this example, if your survey result and comparator group result or previous survey result are within 4% of each other, there is very little difference in the results.

How to read this

The number in the brackets () shows how many staff completed the survey this year. We've also expressed this as a percentage of all the staff who work in your organisation.

2022	
-	
-	
	500/
Comparator	56%

42%

Public Sector

2023

77% (10)

Comparator61%Public Sector57%





People matter survey

2023

Have your say

Overview

Result summary

People outcomes

engagement index

satisfaction, stress,

intention to stay,

· Scorecard:

Scorecard:

inclusion

Satisfaction

Engagement

Report overview

- About your report
- Privacy and anonymity
- Survey's theoretical
- framework Your comparator
- group • Your response rate
- Work-related stress levels
 - Work-related stress causes
 - Intention to stay

Key differences

- Highest scoring
- Scorecard: emotional Lowest scoring
 - Biggest positive difference from comparator
 - Biggest negative difference from comparator

- **Taking action**
- Taking action questions

Detailed results

Senior leadership

 Senior leadership auestions

Organisational

- climate
- Scorecard
- Organisational integrity
- Collaboration
- Safety climate

Workgroup climate

• Workgroup support

• Safe to speak up

 Scorecard Quality service

delivery

Innovation

- Manager leadership
- Manager support

Victorian **Public Sector** Commission





8

- Workload Learning and
- development
- Meaningful work
- Flexible working

- Job enrichment
- Respect Leadership

 - Human rights

factors Scorecard

Inclusion

Scorecard:

Bullying

effects of work

negative behaviour

Sexual harassment

Discrimination

Violence and

aggression

- Job and manager values
- - Public sector

 - Scorecard

 - Responsiveness

Impartiality

Accountability

- Integrity

success.

index

What this is

The weightings for each engagement response are:

Scorecard: employee engagement

Engaged employees are committed to their organisation's goals and values, and motivated to contribute to organisational

The employee engagement index is a

- strongly agree is 100 points
- agree is 75 points

People outcomes

- neither agree nor disagree is 50 points
- disagree is 25 points
- strongly disagree is 0 points

Why this is important

High engagement may lead to greater satisfaction and lower absences, turnover and workplace stress.

2022

Comparator

Public Sector

68

68

2023

88

Comparator	
Public Sector	

70

67





Engagement question results 1 of 2 $\,$

What this is

This is the overall sense of pride, attachment, inspiration, motivation and advocacy your employees have for your organisation.

Your organisation's engagement index

Your 2023 index is 88.

Why this is important

High engagement drives greater productivity, employee wellbeing and lower absences, turnover and workplace stress.

How to read this

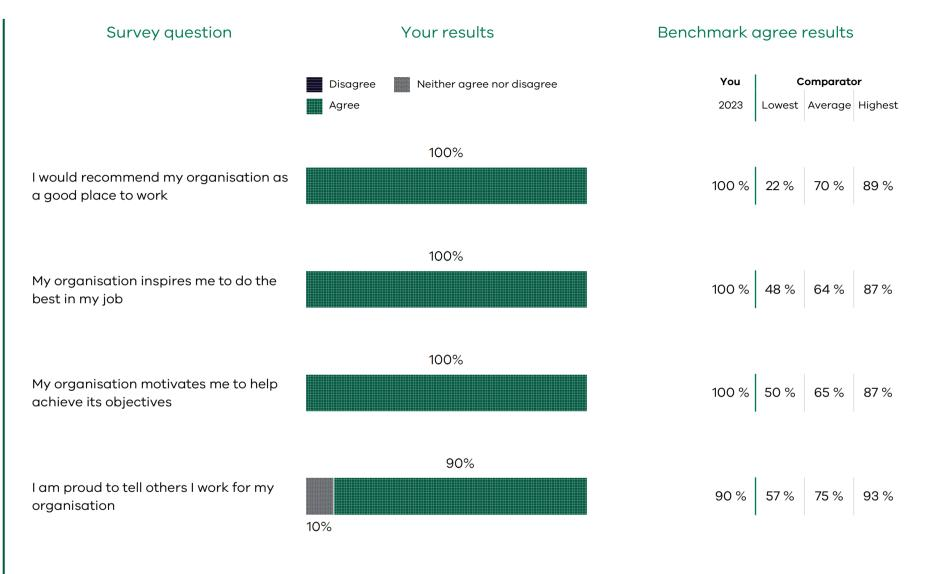
Under 'Your results', see results for each question in descending order by most agreed.

'Agree' combines responses for agree and strongly agree and 'Disagree' combines responses for disagree and strongly disagree.

Under 'Benchmark results', compare your comparator groups overall, lowest and highest scores with your own.

Example

100% of your staff who did the survey agreed or strongly agreed with 'I would recommend my organisation as a good place to work'.







Engagement question results 2 of 2

What this is

This is the overall sense of pride, attachment, inspiration, motivation and advocacy your employees have for your organisation.

Your organisation's engagement index

Your 2023 index is 88.

Why this is important

High engagement drives greater productivity, employee wellbeing and lower absences, turnover and workplace stress.

How to read this

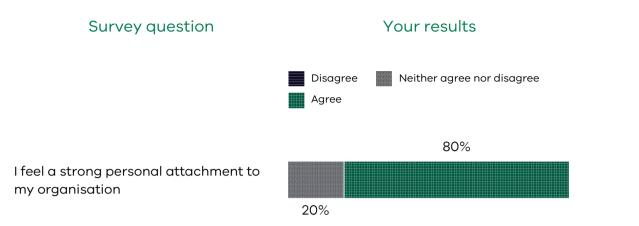
Under 'Your results', see results for each question in descending order by most agreed.

'Agree' combines responses for agree and strongly agree and 'Disagree' combines responses for disagree and strongly disagree.

Under 'Benchmark results', compare your comparator groups overall, lowest and highest scores with your own.

Example

80% of your staff who did the survey agreed or strongly agreed with 'I feel a strong personal attachment to my organisation'.



Benchmark agree results

Vau

fou	L C	omparate)r	
2023	Lowest	Average	Highest	
80 %	43 %	61 %	80 %	

Comparator





Scorecard: satisfaction, stress, intention to stay, inclusion

What this is

This scorecard provides overall results for satisfaction, high to severe work-related stress, intention to stay and inclusion.

There are more people outcomes scorecards throughout this report.

Why this is important

This page shows which outcomes are performing well and which outcomes you can look to improve.

How to read this

Each label represents a group of questions in the survey about people outcomes.

Each result is the overall percentage of positive responses for your organisation, comparator and public sector.

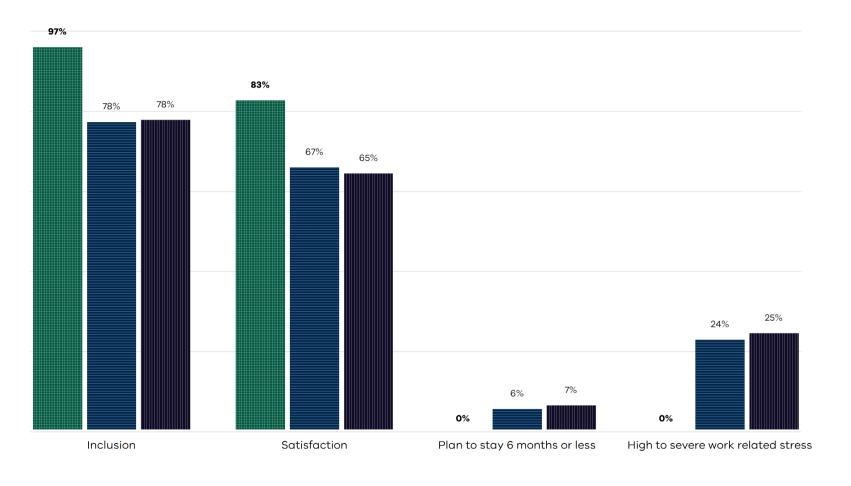
Example

In 2023:

• 97% of your staff who did the survey responded positively to questions about Inclusion.

Compared to:

• 78% of staff at your comparator and 78% of staff across the public sector.



You 2023 📕 Comparator 2023 📗 Public sector 2023





People matter survey | results





What this is

This is how satisfied staff are with their jobs, work-life balance and career development.

Why this is important

People outcomes

Satisfaction question results

High satisfaction may lead to improved engagement, performance and lower absences and turnover.

How to read this

Under 'Your results', see results for each question in descending order by most satisfied.

'Satisfied' combines responses for satisfied and very satisfied and 'Dissatisfied' combines responses for dissatisfied and very dissatisfied.

Under 'Benchmark results', compare your comparator groups overall, lowest and highest scores with your own.

Example

90% of your staff who did the survey were satisfied or very satisfied with 'Considering everything, how satisfied are you with your current job'.

Survey question

Considering everything, how satisfied

How satisfied are you with the work/life

are you with your current job

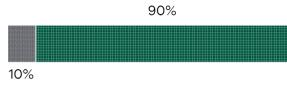
balance in your current job

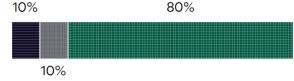
development within your current

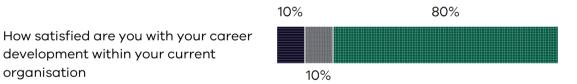
organisation



Dissatisfied Neither satisfied nor dissatisfied Satisfied







Benchmark satisfied results

You		с	omparato	or
2023	3 Lo	owest	omparato Average	Highest
			74 %	
80 9	% 5	50 %	71 %	87 %
80 9	% 1	4 %	56 %	72 %



Work-related stress levels

What this is

This is the level of stress experienced by employees in response to work-related factors.

Why this is important

Stress can negatively affect peoples health and wellbeing as well as their performance and behaviour.

How to read this

In this survey we asked staff to tell us their stress level.

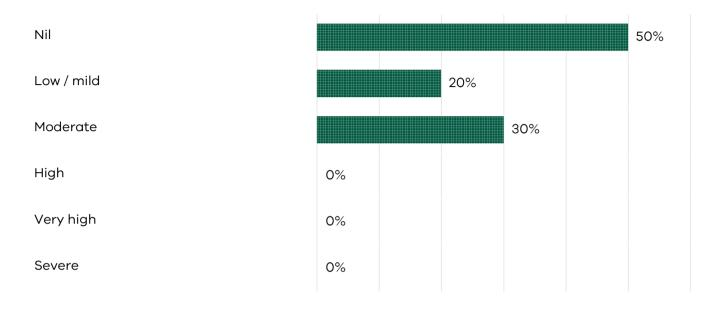
The graph at the top shows how staff in your organisation rated their current levels of work-related stress.

The numbers below show the percentage of staff in your organisation who said they experienced high to severe stress in 2023 compared to your comparator.

Example

0% of your staff who did the survey said they had high to severe stress in 2023. This is compared to 24% of staff in your comparator group and 25% of staff across the public sector.

How would you rate your current level of work-related stress? (You 2023)



Reported levels of high to severe stress

2022		2023	
-		0%	
Comparator Public Sector	22% 25%	Comparator Public Sector	24% 25%





Intention to stay

What this is

This is what your staff intend to do with their careers in the near future.

Why this is important

In the public sector, we want to attract, keep, motivate and engage staff.

How to read this

In the survey, we ask staff to tell us how long they intend to work at their organisation.

Example

50% of your staff who did the survey said they intended to work for your organisation for Over 1 year and up to 3 years.

Employees plan to work at your organisation for	You 2023	Comparator 2023	Public sector 2023
Over 1 year and up to 3 years	50%	22%	24%
Over 3 years and up to 5 years	10%	14%	15%
Over 5 years	40%	48%	45%

Leaving your organisation Leaving the sector **Staying**

Victorian Public Sector Commission



Inclusion question results

What this is

This is how included staff feel in their workplace.

Why this is important

When people feel like they belong, they can bring their true selves and lived experience to their work and workplace. This leads to increased productivity, wellbeing and better outcomes for the community.

How to read this

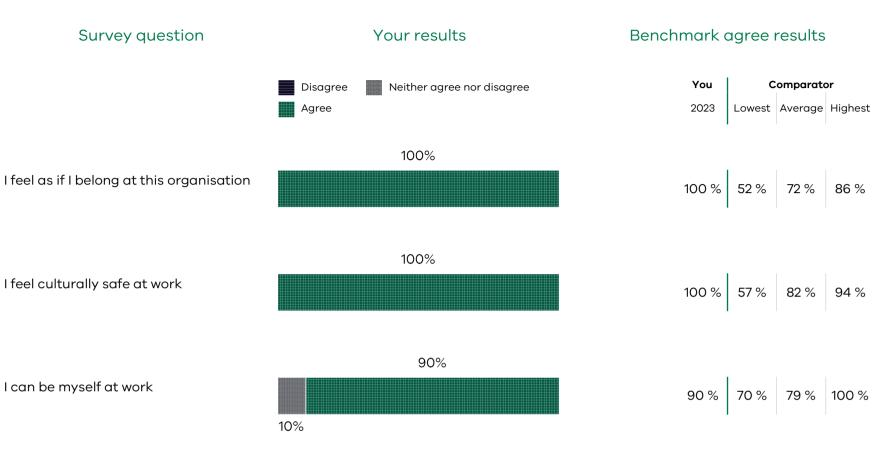
Under 'Your results', see results for each question in descending order by most agreed.

'Agree' combines responses for agree and strongly agree and 'Disagree' combines responses for disagree and strongly disagree.

Under 'Benchmark results', compare your comparator groups overall, lowest and highest scores with your own.

Example

100% of your staff who did the survey agreed or strongly agreed with 'I feel as if I belong at this organisation'.









Inclusion - Barriers to success

What this is

This is a list of things that staff felt were barriers to their success at work.

Why this is important

These results can show areas of focus for improvement to enable employee success in the workplace.

How to read this

In the survey, we ask staff to select from a list, any barriers they have experienced and believe to have hindered their success at work. They can select more than one option.

Why there are no further details

We've not published the results for individual response options because the number of respondents from your organisation is fewer than 30 individuals. We do this to protect participant anonymity. Staff who experienced one or more barriers to success at work



Victorian Public Sector Commission



17

Inclusion - Witnessed barriers to success

What this is

This is a list of things that staff witnessed were barriers to their success of other employees at work.

Why this is important

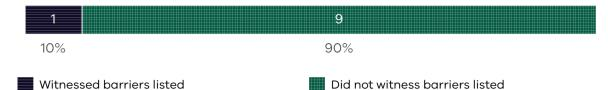
These results can show areas of focus for improvement to enable employee success in the workplace.

How to read this

n the survey, we ask staff to choose from a list, any barriers that they may have witnessed that hinder the success of other employees at work. They can select more than one option.

Why there are no further details

We've not published the results for individual response options because the number of respondents from your organisation is fewer than 30 individuals. We do this to protect participant anonymity. Staff who witnessed one or more barriers to success at work







Scorecard: emotional effects of work

What this is

This is the level of positive and negative feelings experienced by staff in the 3 months before the survey.

Why this is important

Positive feelings can lead to higher wellbeing and job satisfaction and a lower chance of burnout.

How to read this

Each label represents a question in the survey about emotional effects of work.

Each result is the percentage of staff who said they often, very often or always felt happy, enthusiastic, worried or miserable in the past 3 months.

You can compare these with your comparator and the public sector.

Example

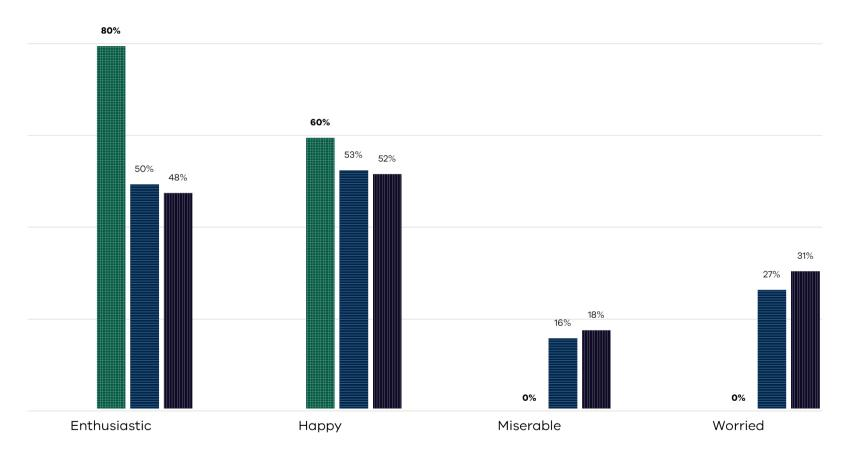
In 2023:

 60% of your staff who did the survey said work made them feel happy in 2023

Compared to:

• 53% of staff at your comparator and 52% of staff across the public sector.

Thinking about the last three months, how often has work made you feel ...



You 2023 📕 Comparator 2023 📕 Public sector 2023





Scorecard: negative behaviours

What this is

This is how many staff have experienced negative behaviours at work in the past 12 months.

Why this is important

Negative behaviours can be detrimental to health and wellbeing as well as performance and behaviour.

How to read this

Each label represents a question in the survey about negative behaviour.

Each result is the percentage of staff who said they experienced bullying, sexual harassment, discrimination or violence and aggression in the past 12 months.

You can compare these with your comparator and the public sector.

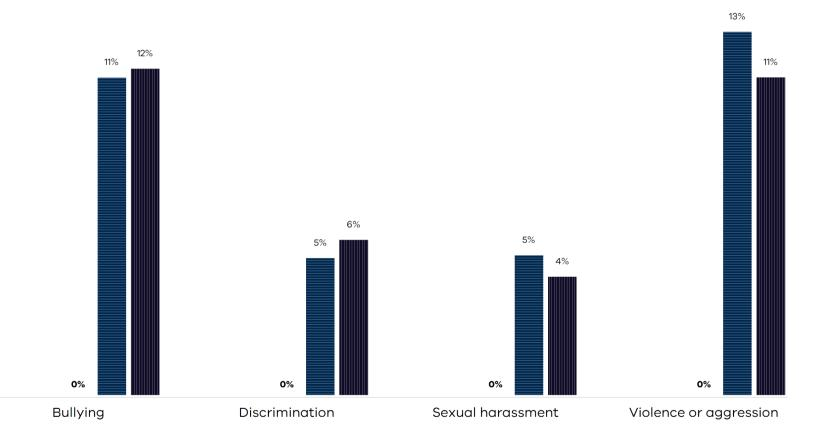
Example

In 2023:

• 0% of your staff who did the survey stated they experienced 'Bullying' in the last 12 months.

Compared to:

• 11% of staff at your comparator and 12% of staff across the public sector.



You 2023 Comparator 2023 Public sector 2023





Negative behaviour

Witnessing negative behaviours

What this is

This is where staff witnessed people acting in a negative way against a colleague.

Why this is important

Witnessing negative behaviour can still have a negative impact on the person, as it does on the victim.

How to read this

In the survey, we asked staff to tell us if they'd witnessed any negative behaviour at work.

They could tell us with one or more answers if they witnessed negative behaviour and what type they witnessed. In descending order, the table shows the answers.

Example

0% of your staff who did the survey said they witnessed some negative behaviour at work.

100% said they witnessed No, I have not witnessed any of the situations above'.

Have you witnessed any negative behaviour at work in the last 12 months?	10 100%				
	Witnessed some negative behaviour	Did	I not witness some n	egative behaviour	
During the last 12 months in your curre witnessed any of the following negativ	•	You 2023	Comparator 2023	Public sector 2023	
No, I have not witnessed any of the situation	ons above	100%	81%	81%	





21

People matter survey

2023

Have your say

Overview

Result summary

People outcomes

engagement index

satisfaction, stress,

intention to stay,

Scorecard:

Report overview

- About your report
- Privacy and anonymity
 - Engagement Scorecard:
- Survey's theoretical
- framework Your comparator group
- Your response rate
- Satisfaction Work-related stress levels

inclusion

- Work-related stress causes
- Intention to stay

Key differences

- Highest scoring
- Scorecard: emotional Lowest scoring
 - Biggest positive difference from comparator
 - Biggest negative difference from comparator

- **Taking action**
- Taking action questions

Detailed results

Senior leadership

 Senior leadership auestions

Organisational

- climate
- Scorecard
- Organisational integrity
- Collaboration
- Safety climate

Workgroup climate

- Scorecard • Quality service
 - delivery
- Innovation
- Workgroup support
- Safe to speak up
- Job and manager factors

Scorecard

Inclusion

Scorecard:

Bullying

effects of work

negative behaviour

Sexual harassment

Discrimination

Violence and

aggression

- Public sector values
 - Scorecard
 - Responsiveness
 - Integrity
 - Impartiality
 - Accountability
 - Respect
 - Leadership
 - Human rights



People matter survey | results

22

- Manager leadership Manager support

- Meaningful work
- Workload Learning and
- development

- Flexible working

Job enrichment

Highest scoring questions

What this is

These are the questions your organisation had the highest agreement or satisfaction with in 2023.

How to read this

Use this data to see where your organisation has the highest agreement or satisfaction with questions from the 2023 survey.

In this table, your score for this year is shown in the 'you 2023 column'.

You can also compare your 2023 comparator group.

Example

On the first row 'Job enrichment', the 'You 2023' column shows 100% of your staff agreed with 'I can use my skills and knowledge in my job'.

Question group	Highest scoring questions	You 2023	Comparator 2023
Job enrichment	I can use my skills and knowledge in my job	100%	91%
Job enrichment	I have a say in how I do my work	100%	76%
Job enrichment	I have the authority to do my job effectively	100%	74%
Job enrichment	I understand how my job helps my organisation achieve its goals	100%	93%
Manager leadership	My manager demonstrates honesty and integrity	100%	84%
Manager leadership	My manager treats employees with dignity and respect	100%	86%
Manager support	I can discuss problems or issues with my manager	100%	82%
Manager support	My manager listens to what I have to say	100%	82%
Meaningful work	I achieve something important through my work	100%	88%
Meaningful work	I can make a worthwhile contribution at work	100%	91%





Lowest scoring questions

What this is

These are the questions your organisation had the lowest agreement or satisfaction with in 2023.

How to read this

Use this data to see where your organisation has the lowest agreement or satisfaction with questions from the 2023 survey.

In this table, your score for this year is shown in the 'you 2023 column'.

You can also compare your 2023 comparator group.

Example

On the first row 'Safety climate', the 'You 2023' column shows 50% of your staff agreed with 'In my workplace, there is good communication about psychological safety issues that affect me'.

Question subgroup	Lowest scoring questions	You 2023	Comparator 2023
Safety climate	In my workplace, there is good communication about psychological safety issues that affect me	50%	57%
Safety climate	My organisation has effective procedures in place to support employees who may experience stress	60%	54%
Other questions	I am confident that if I requested to go on secondment to support urgent government work, it would be given due consideration	60%	65%
Flexible working	I am confident that if I requested a flexible work arrangement, it would be given due consideration	70%	73%
Learning and development	I am satisfied with the opportunities to progress in my organisation	70%	49%
Organisational integrity	I believe the promotion processes in my organisation are fair	70%	44%
Other questions	I understand how the Code of Conduct for Victorian public sector employees applies to my work	70%	84%
Other questions	My workgroup gives frank and fearless advice to our managers and leaders (including the Minister, where applicable)	70%	54%
Quality service delivery	My workgroup has clear lines of responsibility	70%	73%
Flexible working	My manager supports working flexibly	80%	82%





24

Biggest positive difference from comparator

What this is

This is where your staff have agreed more to a question compared to staff at similar organisations.

How to read this

Use this data to see where your organisation has the biggest positive difference with questions from the 2023 survey compared to your comparator group.

In this table, the difference to your comparator is shown in the 'difference' column.

Example

On the first row 'Senior leadership', the 'You 2023' column shows 100% of your staff agreed with 'Senior leaders provide clear strategy and direction'.

The 'difference' column, shows that agreement for this question was 42 percentage points higher in your organisation than in your comparator.

Question group	Biggest positive difference from comparator	You 2023	Difference	Comparator 2023
Senior leadership	Senior leaders provide clear strategy and direction	100%	+42%	58%
Workload	I have enough time to do my job effectively	100%	+40%	60%
Safety climate	Senior leaders show support for stress prevention through involvement and commitment	90%	+38%	52%
Engagement	My organisation inspires me to do the best in my job	100%	+36%	64%
Senior leadership	Senior leaders model my organisation's values	100%	+36%	64%
Senior leadership	Senior leaders demonstrate honesty and integrity	100%	+35%	65%
Engagement	My organisation motivates me to help achieve its objectives	100%	+35%	65%
Learning and development	My organisation places a high priority on the learning and development of staff	90%	+35%	55%
Quality service delivery	My workgroup uses its resources well	100%	+33%	67%
Safety climate	Senior leaders consider the psychological health of employees to be as important as productivity	90%	+32%	58%





Biggest negative difference from comparator

What this is

This is where your staff have agreed less to a question compared to staff at similar organisations.

How to read this

Use this data to see where your organisation has the biggest negative difference with questions from the 2023 survey compared to your comparator group.

In this table, the difference to your comparator is shown in the 'difference' column.

Example

On the first row 'Other questions', the 'You 2023' column shows 70% of your staff agreed with 'I understand how the Code of Conduct for Victorian public sector employees applies to my work'.

The 'difference' column, shows that agreement for this question was 14 percentage points lower in your organisation than in your comparator.

Question subgroup	Biggest negative difference from comparator	You 2023	Difference	Comparator 2023
Other questions	I understand how the Code of Conduct for Victorian public sector employees applies to my work	70%	-14%	84%
Safety climate	In my workplace, there is good communication about psychological safety issues that affect me	50%	-7%	57%
Other questions	I am confident that if I requested to go on secondment to support urgent government work, it would be given due consideration	60%	-5%	65%
Quality service delivery	My workgroup has clear lines of responsibility	70%	-3%	73%
Flexible working	I am confident that if I requested a flexible work arrangement, it would be given due consideration	70%	-3%	73%
Flexible working	My manager supports working flexibly	80%	-2%	82%



People matter survey

2023

Have your say

Overview

Result summary

People outcomes

engagement index

satisfaction, stress,

intention to stay,

Scorecard:

Report overview

About your report

anonymity

- Privacy and
 - Engagement Scorecard:
- Survey's theoretical
- framework Your comparator group
- Your response rate
- Satisfaction Work-related stress levels

inclusion

- Work-related stress causes
- Intention to stay

Key differences

- Highest scoring
- Scorecard: emotional Lowest scoring effects of work Biggest positive
- Scorecard:
- negative behaviour Bullying

Inclusion

Sexual harassment

aggression

 Discrimination Violence and

difference from

• Biggest negative

difference from

comparator

comparator

- Taking action
 - questions

Taking action

Detailed results

Senior leadership

 Senior leadership auestions

Organisational

- climate
- Scorecard
- Organisational integrity
- Collaboration
- Safety climate

Workgroup climate

- Scorecard • Quality service
 - delivery
- Innovation
- Workgroup support
- Safe to speak up
- Job and manager factors

Scorecard

Public sector values

- Scorecard
- Responsiveness
 - Integrity
 - Impartiality
 - Accountability
- Respect
- Leadership
- Human rights





- Manager leadership Manager support Workload

- Learning and
- development
- Job enrichment
- Meaningful work
- Flexible working

Taking action

What this is

This is how well staff feel their organisation takes action and makes improvements from your survey results.

Why this is important

If your organisation takes action as a result of survey results, your staff may feel their feedback is valuable.

How to read this

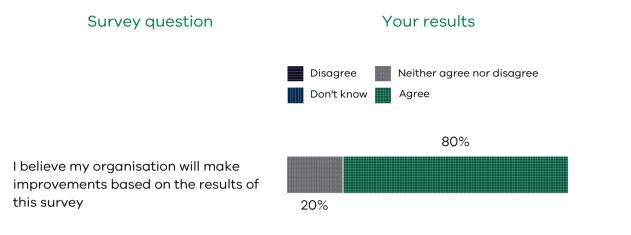
Under 'Your results', see results for each question in descending order by most agreed.

'Agree' combines responses for agree and strongly agree and 'Disagree' combines responses for disagree and strongly disagree.

Under 'Benchmark results', compare your comparator groups overall, lowest and highest scores with your own.

Example

80% of your staff who did the survey agreed or strongly agreed with "I believe my organisation will make improvements based on the results of this survey'.



Benchmark agree results

You	Comparator			
2023	Lowest	Lowest Average		
80 %	19 %	53 %	87 %	





People matter survey

2023

Have your say

Overview

Result summary

People outcomes

engagement index

satisfaction, stress,

intention to stay,

Report overview

About your report

anonymity

- Privacy and
 - Engagement Scorecard:
- Survey's theoretical
- framework Your comparator group
- Your response rate
- Satisfaction Work-related stress levels

inclusion

Scorecard:

- Work-related stress causes
- Intention to stay

- **Key differences**
 - Highest scoring

difference from

Biggest negative

difference from

comparator

comparator

Public sector

Responsiveness

values

Scorecard

Integrity

Impartiality

Leadership

Human rights

- Scorecard: emotional Lowest scoring effects of work Biggest positive
- Scorecard:
- negative behaviour Bullying

Inclusion

- Sexual harassment
- Discrimination Violence and aggression

- **Taking action**
 - Taking action questions

- **Detailed results**
- Senior leadership Senior leadership auestions

Organisational climate

- Scorecard
- Organisational integrity
- Collaboration
- Safety climate

- Workgroup climate
- Scorecard • Quality service
- delivery
- Innovation
- Workgroup support
- Safe to speak up

Job and manager factors

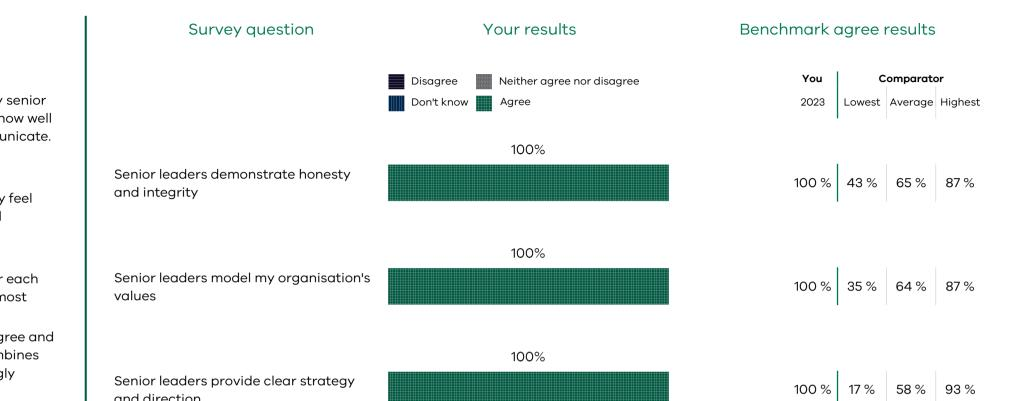
- Scorecard Manager leadership
- Manager support
- Workload
 - Accountability Respect
- Meaningful work
- Flexible working

Victorian **Public Sector** Commission





- Learning and development
- Job enrichment



Senior leadership

Senior leadership

What this is

This is how supported staff feel by senior leaders in their organisation and how well they believe senior leaders communicate.

Why this is important

Supportive senior leaders who communicate well mean staff may feel more connected to their work and organisation.

How to read this

Under 'Your results', see results for each question in descending order by most agreed.

'Agree' combines responses for agree and strongly agree and 'Disagree' combines responses for disagree and strongly disagree.

Under 'Benchmark results', compare your comparator groups overall, lowest and highest scores with your own.

Example

100% of your staff who did the survey agreed or strongly agreed with 'Senior leaders demonstrate honesty and integrity'.

and direction



People matter survey | results



People matter survey



Have your say

Overview

Result summary

People outcomes

engagement index

satisfaction, stress,

intention to stay,

Scorecard:

Scorecard:

inclusion

Report overview

About your report

anonymity

- Privacy and
- Engagement
- Survey's theoretical
- framework Your comparator group
- Your response rate
 - Satisfaction Work-related stress levels
 - Work-related stress causes
 - Intention to stay

- **Key differences**
- Highest scoring
- Scorecard: emotional Lowest scoring effects of work Biggest positive
- Scorecard: difference from comparator
- negative behaviour Bullying

Inclusion

- Sexual harassment
- Discrimination Violence and aggression
 - comparator

Biggest negative

difference from

- Taking action
 - questions

Taking action

Detailed results

Senior leadership

 Senior leadership questions

Organisational

- climate
- Scorecard
- Organisational integrity
- Collaboration
- Safety climate

Workgroup climate

- Scorecard • Quality service
- delivery
- Innovation
- Workgroup support
- Safe to speak up

Job and manager factors

- Public sector values
 - Scorecard
 - Responsiveness
 - Integrity
 - Impartiality
 - Accountability
 - Respect
- Human rights







- - Leadership

Scorecard

- - Workload Learning and
 - development
 - Job enrichment

Meaningful work

Flexible working

 Manager leadership Manager support

Scorecard

What this is

This scorecard provides overall results for each factor in the organisation climate part of the survey's theoretical framework.

Why this is important

This page shows which factors are performing well and which factors you can look to improve.

How to read this

Each label represents a group of questions in the survey about organisational climate. Each result is the overall percentage of positive responses for your organisation, comparator and public sector.

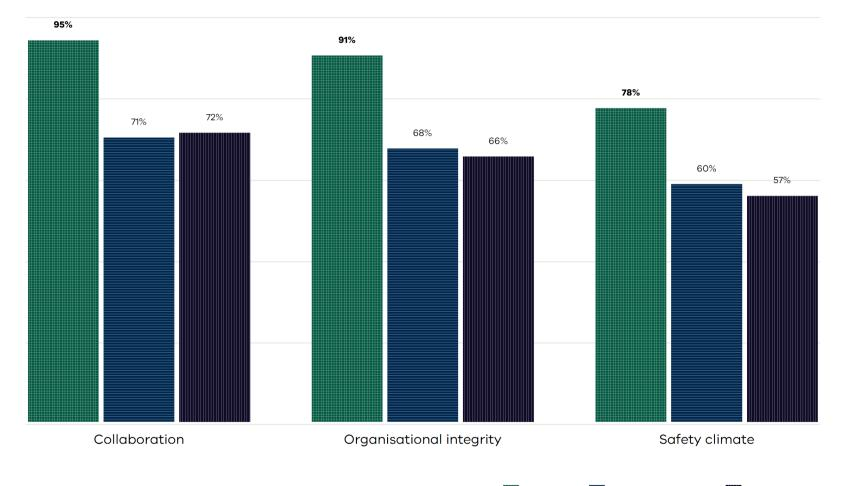
Example

In 2023:

• 95% of your staff who did the survey responded positively to questions about Collaboration.

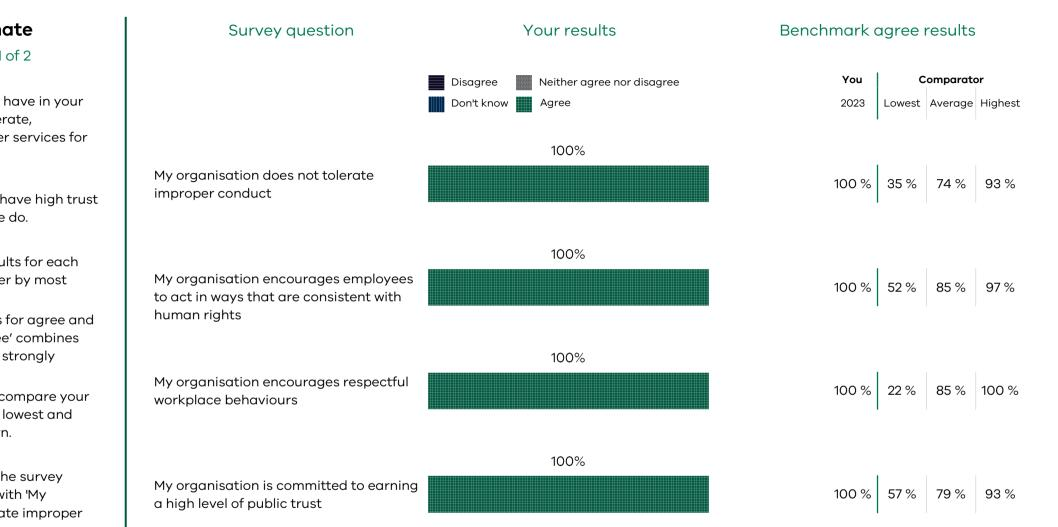
Compared to:

• 71% of staff at your comparator and 72% of staff across the public sector.



You 2023 Comparator 2023 Multic sector 2023





Organisational integrity 1 of 2

What this is

This is how much trust staff have in your organisation's ability to operate, implement policy and deliver services for Victorians.

Why this is important

We need the community to have high trust in how we work and what we do.

How to read this

Under 'Your results', see results for each auestion in descending order by most agreed.

'Agree' combines responses for agree and strongly agree and 'Disagree' combines responses for disagree and strongly disagree.

Under 'Benchmark results', compare your comparator groups overall, lowest and highest scores with your own.

Example

100% of your staff who did the survey agreed or strongly agreed with 'My organisation does not tolerate improper conduct'.





Organisational integrity 2 of 2

What this is

This is how much trust staff have in your organisation's ability to operate, implement policy and deliver services for Victorians.

Why this is important

We need the community to have high trust in how we work and what we do.

How to read this

Under 'Your results', see results for each question in descending order by most agreed.

'Agree' combines responses for agree and strongly agree and 'Disagree' combines responses for disagree and strongly disagree.

Under 'Benchmark results', compare your comparator groups overall, lowest and highest scores with your own.

Example

90% of your staff who did the survey agreed or strongly agreed with 'I believe the recruitment processes in my organisation are fair'.

Survey question Your results Neither agree nor disagree Disaaree Don't know 🗾 Agree 90% I believe the recruitment processes in my organisation are fair 10% 10% 90% My organisation takes steps to eliminate bullying, harassment and discrimination 80% I have an equal chance at promotion in my organisation 20% 10% 70% I believe the promotion processes in my organisation are fair 20%







Benchmark agree results

48 %

26 % 73 %

29 %

29 %

Comparator

Lowest Average Highest

59 %

49 %

93 %

97 %

73 %

You

2023

90 %

90 %

80 %

70 %

Collaboration

What this is

This shows how well the workgroups in your organisation work together and share information.

Why this is important

Improving these results can improve the cohesiveness of your organisation and allow for greater intra-organisational collaboration.

How to read this

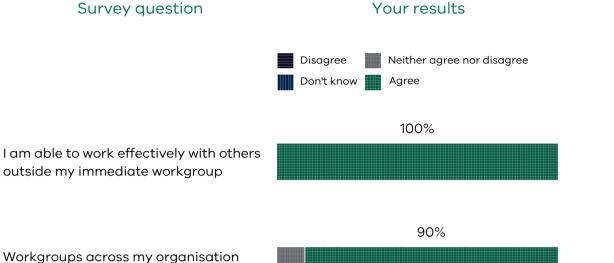
Under 'Your results', see results for each question in descending order by most agreed.

'Agree' combines responses for agree and strongly agree and 'Disagree' combines responses for disagree and strongly disagree.

Under 'Benchmark results', compare your comparator groups overall, lowest and highest scores with your own.

Example

100% of your staff who did the survey agreed or strongly agreed with 'I am able to work effectively with others outside my immediate workgroup'.



10%

willingly share information with each

other

Benchmark agree results

You	Comparator Lowest Average Highest			
2023	Lowest	Average	Highest	
		84 %		
90 %	17 %	58 %	87 %	

Victorian Public Sector Commission



Safety climate 1 of 2

What this is

This is how well staff feel your organisation supports safety at work.

Why this is important

A safe workplace is a key outcome of Leading the way and the Victorian public sector mental health and wellbeing charter.

How to read this

Under 'Your results', see results for each auestion in descending order by most agreed.

'Agree' combines responses for agree and strongly agree and 'Disagree' combines responses for disagree and strongly disagree.

Under 'Benchmark results', compare your comparator groups overall, lowest and highest scores with your own.

Example

100% of your staff who did the survey agreed or strongly agreed with 'My organisation provides a physically safe work environment'.











Organisational climate

Safety climate 2 of 2

What this is

This is how well staff feel your organisation supports safety at work.

Why this is important

A safe workplace is a key outcome of Leading the way and the Victorian public sector mental health and wellbeing charter.

How to read this

Under 'Your results', see results for each auestion in descending order by most agreed.

'Agree' combines responses for agree and strongly agree and 'Disagree' combines responses for disagree and strongly disagree.

Under 'Benchmark results', compare your comparator groups overall, lowest and highest scores with your own.

Example

60% of your staff who did the survey agreed or strongly agreed with 'My organisation has effective procedures in place to support employees who may experience stress'.

Survey question

My organisation has effective

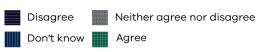
procedures in place to support

In my workplace, there is good

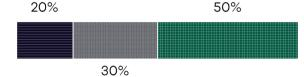
safety issues that affect me

communication about psychological









Benchmark agree results

You	Comparator Lowest Average Highest		
2023	Lowest	Average	Highest
		54 %	
50 %	21 %	57 %	80 %



37

People matter survey

2023

Have your say

Overview

Result summary

People outcomes

engagement index

satisfaction, stress,

intention to stay,

Scorecard:

Report overview

About your report

anonymity

- Privacy and
 - Engagement Scorecard:
- Survey's theoretical
- framework Your comparator group
- Your response rate
- Satisfaction Work-related stress levels

inclusion

- Work-related stress causes
- Intention to stay

Key differences

Highest scoring

difference from

Biggest negative

difference from

comparator

comparator

- Scorecard: emotional Lowest scoring Biggest positive
- effects of work Scorecard:
- negative behaviour Bullying
- Sexual harassment
- Discrimination Violence and

Inclusion

aggression

Taking action

• Taking action questions

Detailed results

Senior leadership

 Senior leadership auestions

Organisational climate

- Scorecard
- Organisational integrity
- Collaboration
- Safety climate

Workgroup climate

- Scorecard • Quality service
- delivery
- Innovation
- Workgroup support • Safe to speak up
 - - development
 - Job enrichment
 - Meaningful work
 - Flexible working



38

Responsiveness

- Impartiality
- Accountability
- Respect
- Leadership
- Human rights

Job and manager factors

- Public sector values
 - Scorecard
 - - Integrity

- Manager leadership Manager support Workload

- Learning and



ICTORIA

Scorecard



Workgroup climate

Scorecard

What this is

This scorecard provides overall results for each factor in the workgroup climate part of the survey's theoretical framework.

Why this is important

This page shows which factors are performing well and which factors you can look to improve.

How to read this

Each label represents a group of questions in the survey about workgroup climate. Each result is the overall percentage of positive responses for your organisation, comparator and public sector.

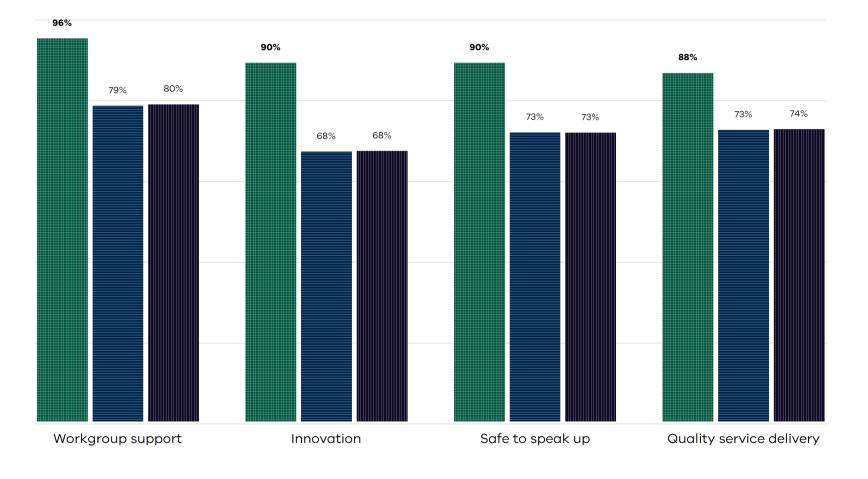
Example

In 2023:

96% of your staff who did the survey • responded positively to questions about Workgroup support.

Compared to:

• 79% of staff at your comparator and 80% of staff across the public sector.



You 2023 Comparator 2023 Mu Public sector 2023





agreed. 'Agree' combines responses for agree and

Under 'Benchmark results', compare your

Example

100% of your staff who did the survey agreed or strongly agreed with 'My workgroup uses its resources well'.

Workgroup climate

Quality service delivery

What this is

This is how well workgroups in your organisation operate to deliver quality services.

Why this is important

The public sector must provide highquality services in a timely way to meet the needs of Victorians.

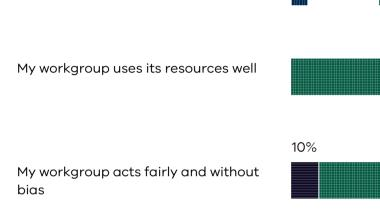
Workgroups need to be motivated, make impartial decisions and have clear accountabilities.

How to read this

Under 'Your results', see results for each auestion in descending order by most

strongly agree and 'Disagree' combines responses for disagree and strongly disagree.

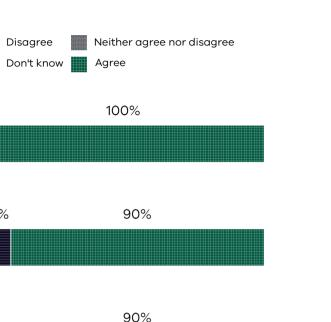
comparator groups overall, lowest and highest scores with your own.



Survey question

My workgroup provides high quality advice and services

My workgroup has clear lines of responsibility



Your results

10%

10% 70% 20%

Benchmark agree results

You	Comparator Lowest Average Highest		
2023	Lowest	Average	Highest
		67 %	
90 %	52 %	74 %	90 %
90 %	56 %	80 %	100 %
70 %	50 %	73 %	85 %



People matter survey | results

Workgroup climate Innovation

What this is

This is how well staff feel their workgroup innovates its operations.

Why this is important

Innovation can reduce costs, create public value and lead to higher engagement.

How to read this

Under 'Your results', see results for each question in descending order by most agreed.

'Agree' combines responses for agree and strongly agree and 'Disagree' combines responses for disagree and strongly disagree.

Under 'Benchmark results', compare your comparator groups overall, lowest and highest scores with your own.

Example

90% of your staff who did the survey agreed or strongly agreed with 'My workgroup encourages employee creativity'.





41

Comparator

65 %

93 %

87 %

87 %





Workgroup support 1 of 2

What this is

This is how well staff feel people work together and support each other in your organisation.

Why this is important

Collaboration can lead to higher team satisfaction, performance and effectiveness.

How to read this

Under 'Your results', see results for each question in descending order by most agreed.

'Agree' combines responses for agree and strongly agree and 'Disagree' combines responses for disagree and strongly disagree.

Under 'Benchmark results', compare your comparator groups overall, lowest and highest scores with your own.

Example

100% of your staff who did the survey agreed or strongly agreed with 'People in my workgroup are honest, open and transparent in their dealings'.

> Victorian Public Sec Commissi



42

People matter survey | results

Workgroup climate Workgroup support 2 of 2

What this is

This is how well staff feel people work together and support each other in your organisation.

Why this is important

Collaboration can lead to higher team satisfaction, performance and effectiveness.

How to read this

Under 'Your results', see results for each question in descending order by most agreed.

'Agree' combines responses for agree and strongly agree and 'Disagree' combines responses for disagree and strongly disagree.

Under 'Benchmark results', compare your comparator groups overall, lowest and highest scores with your own.

Example

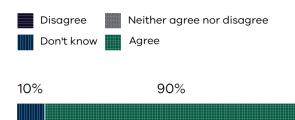
90% of your staff who did the survey agreed or strongly agreed with 'People in my workgroup are politically impartial in their work'.

Survey question

People in my workgroup are politically

impartial in their work

Your results



Benchmark agree results

You	Comparator		
2023	Lowest	Average	Highest
90 %	57 %	79 %	93 %

Victorian **Public Sector** Commission





I feel safe to challenge inappropriate behaviour at work

Survey question

People in my workgroup are able to bring up problems and tough issues

Workgroup climate

Safe to speak up

What this is

This is how freely and confidently staff feel they can talk about issues without fear of retribution.

Why this is important

Organisations with psychologically safe cultures empower staff to report negative behaviour and integrity issues.

How to read this

Under 'Your results', see results for each question in descending order by most agreed.

'Agree' combines responses for agree and strongly agree and 'Disagree' combines responses for disagree and strongly disagree.

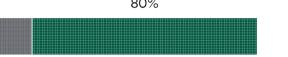
Under 'Benchmark results', compare your comparator groups overall, lowest and highest scores with your own.

Example

100% of your staff who did the survey agreed or strongly agreed with I feel safe to challenge inappropriate behaviour at work'.

You Comparator Neither agree nor disagree Disaaree Don't know Agree 2023 Lowest Average Highest 100% 100 % 26 % 72 % 93 % 80%





Your results

20%





Benchmark agree results

80 %

65 %

74 %

People matter survey

2023

Have your say

Overview

Result summary

People outcomes

engagement index

satisfaction, stress,

intention to stay,

Scorecard:

Report overview

- About your report
- Privacy and

anonymity

- Engagement Scorecard:
- Survey's theoretical
- framework Your comparator group
- Your response rate
- Satisfaction Work-related stress levels

inclusion

- Work-related stress causes
- Intention to stay

Key differences

- Scorecard: emotional Lowest scoring effects of work
- negative behaviour Bullying
- Sexual harassment

Inclusion

Scorecard:

 Discrimination Violence and aggression

- Highest scoring
- Biggest positive difference from
- comparator Biggest negative
- difference from comparator

- **Taking action**
- Taking action questions

Detailed results

Senior leadership

 Senior leadership auestions

Organisational

- climate
- Scorecard
- Organisational integrity
- Collaboration
- Safety climate

- Workgroup climate
- Scorecard • Quality service
- delivery
- Innovation
- Workgroup support
- Safe to speak up

Job and manager factors

Public sector values

- Scorecard
- Responsiveness
- Integrity
- Impartiality
- Accountability
- Respect
- Leadership
- Human rights







 Scorecard Manager leadership

- Manager support
- Learning and

Workload

- Job enrichment
- Meaningful work
- Flexible working
- development

Scorecard 1 of 2

What this is

This scorecard provides overall results for each job and manager factor in the survey's theoretical framework.

Why this is important

This page shows which factors are performing well and which factors you can look to improve.

How to read this

Each label represents a group of questions in the survey about job and manager factors.

Each result is the overall percentage of positive responses for your organisation, comparator and public sector.

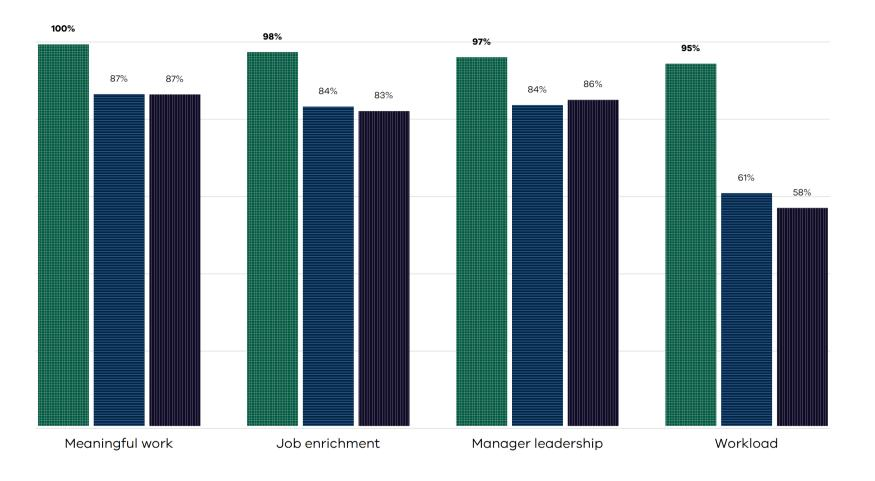
Example

In 2023:

• 100% of your staff who did the survey responded positively to questions about Meaningful work.

Compared to:

• 87% of staff at your comparator and 87% of staff across the public sector.







Scorecard 2 of 2

What this is

This scorecard provides overall results for each job and manager factor in the survey's theoretical framework.

Why this is important

This page shows which factors are performing well and which factors you can look to improve.

How to read this

Each label represents a group of questions in the survey about job and manager factors.

Each result is the overall percentage of positive responses for your organisation, comparator and public sector.

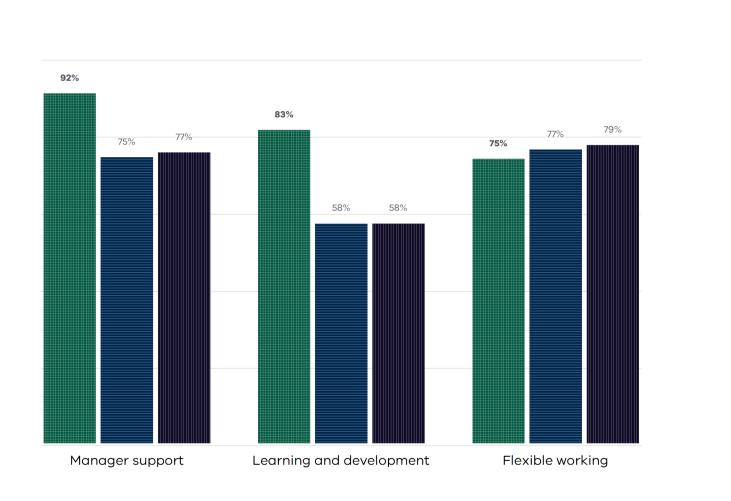
Example

In 2023:

92% of your staff who did the survey • responded positively to questions about Manager support.

Compared to:

• 75% of staff at your comparator and 77% of staff across the public sector.

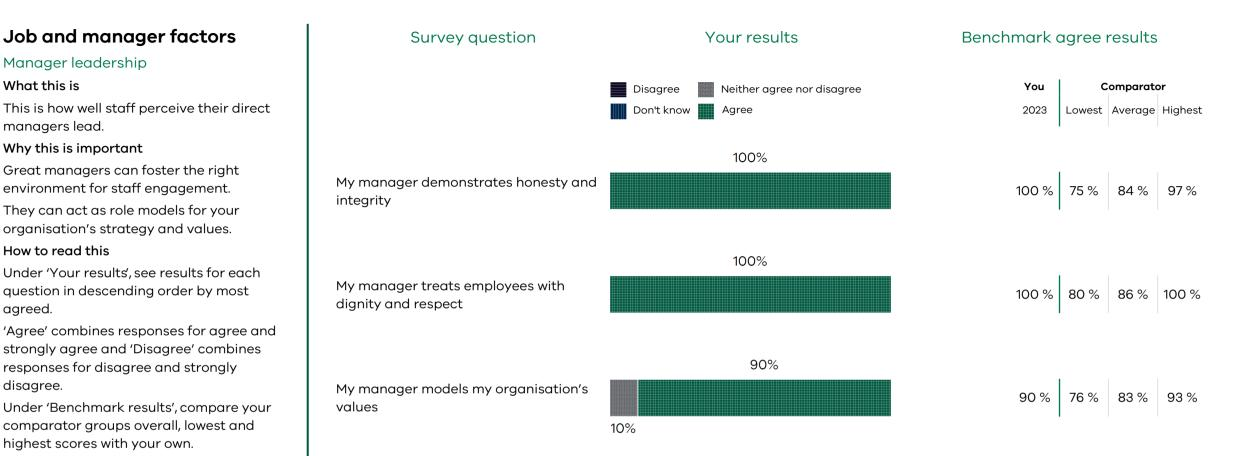


You 2023 Comparator 2023 Public sector 2023









Example

100% of your staff who did the survey agreed or strongly agreed with 'My manager demonstrates honesty and integrity'.

People matter survey | results





Manager support 1 of 2

What this is

This is how supported staff feel by their direct manager.

Why this is important

Supportive managers can give staff clarity, appreciation and positive feedback and coaching.

This can lead to higher satisfaction, performance and capacity to do work.

How to read this

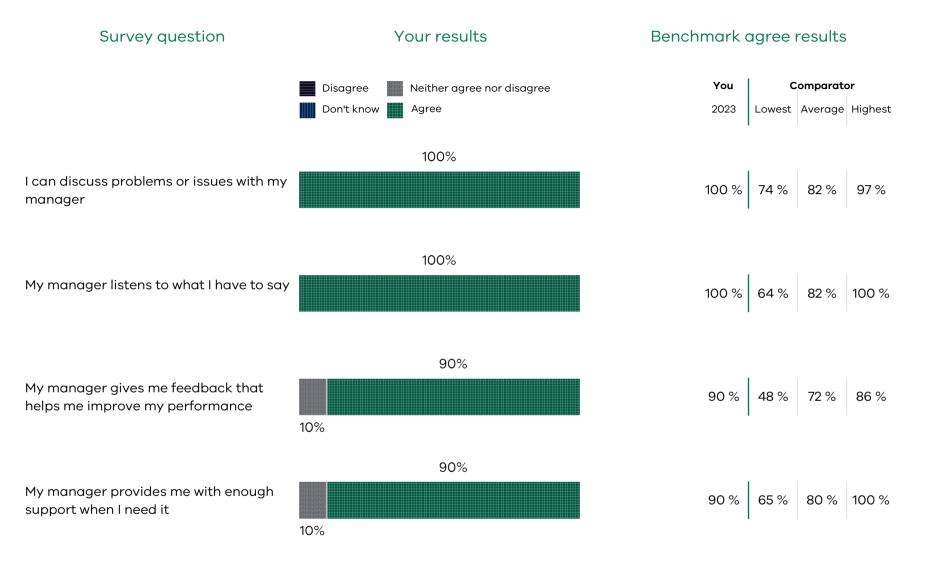
Under 'Your results', see results for each question in descending order by most agreed.

'Agree' combines responses for agree and strongly agree and 'Disagree' combines responses for disagree and strongly disagree.

Under 'Benchmark results', compare your comparator groups overall, lowest and highest scores with your own.

Example

100% of your staff who did the survey agreed or strongly agreed with 'I can discuss problems or issues with my manager'.





Job and manager factors Survey question Your results Benchmark agree results Manager support 2 of 2 You Comparator Neither agree nor disagree Disagree This is how supported staff feel by their Don't know Agree 2023 Lowest Average Highest 80% 10% Supportive managers can give staff clarity, I receive meaningful recognition when I appreciation and positive feedback and 80 % 44 % do good work 10%

coaching. This can lead to higher satisfaction, performance and capacity to do work.

How to read this

What this is

direct manager.

Why this is important

Under 'Your results', see results for each question in descending order by most agreed.

'Agree' combines responses for agree and strongly agree and 'Disagree' combines responses for disagree and strongly disagree.

Under 'Benchmark results', compare your comparator groups overall, lowest and highest scores with your own.

Example

80% of your staff who did the survey agreed or strongly agreed with "I receive meaningful recognition when I do good work'.





Workload

What this is

This is how staff feel about workload and time pressure.

Why this is important

Workload and time pressure are the most prominent causes of work-related stress.

How to read this

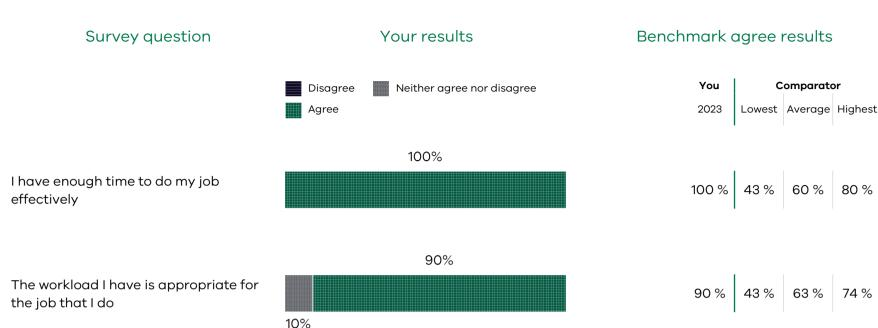
Under 'Your results', see results for each question in descending order by most agreed.

'Agree' combines responses for agree and strongly agree and 'Disagree' combines responses for disagree and strongly disagree.

Under 'Benchmark results', compare your comparator groups overall, lowest and highest scores with your own.

Example

100% of your staff who did the survey agreed or strongly agreed with 'I have enough time to do my job effectively'.









Learning and development

What this is

This is how well staff feel they can learn and grow in your organisation.

Why this is important

Good learning and career development can build engagement, efficiency and capability in organisations. It may also help staff retention.

How to read this

Under 'Your results', see results for each auestion in descending order by most agreed.

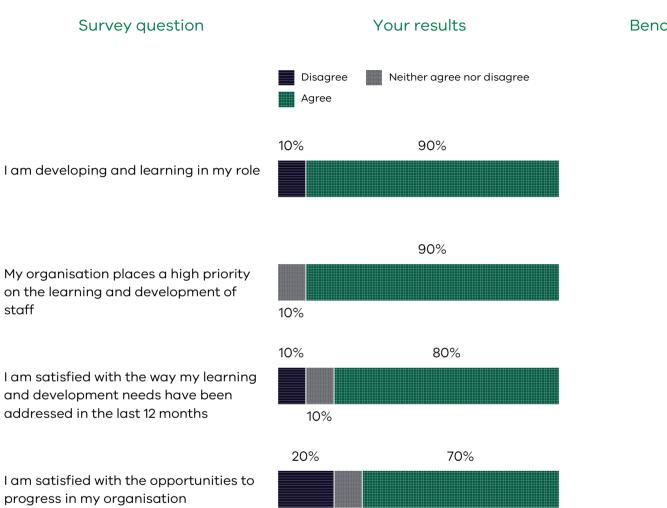
'Agree' combines responses for agree and strongly agree and 'Disagree' combines responses for disagree and strongly disagree.

staff

Under 'Benchmark results', compare your comparator groups overall, lowest and highest scores with your own.

Example

90% of your staff who did the survey agreed or strongly agreed with 'I am developing and learning in my role'.



10%

Benchmark agree results

You	Comparator Lowest Average Highest		
2023	Lowest	Average	Highest
		72 %	
90 %	22 %	55 %	74 %
80 %	30 %	57 %	78 %
70 %	14 %	49 %	66 %





Job enrichment 1 of 2

What this is

This is how staff feel about their autonomy at work and role clarity.

Why this is important

Job enrichment is one of the main drivers of employee engagement and workplace wellbeing.

How to read this

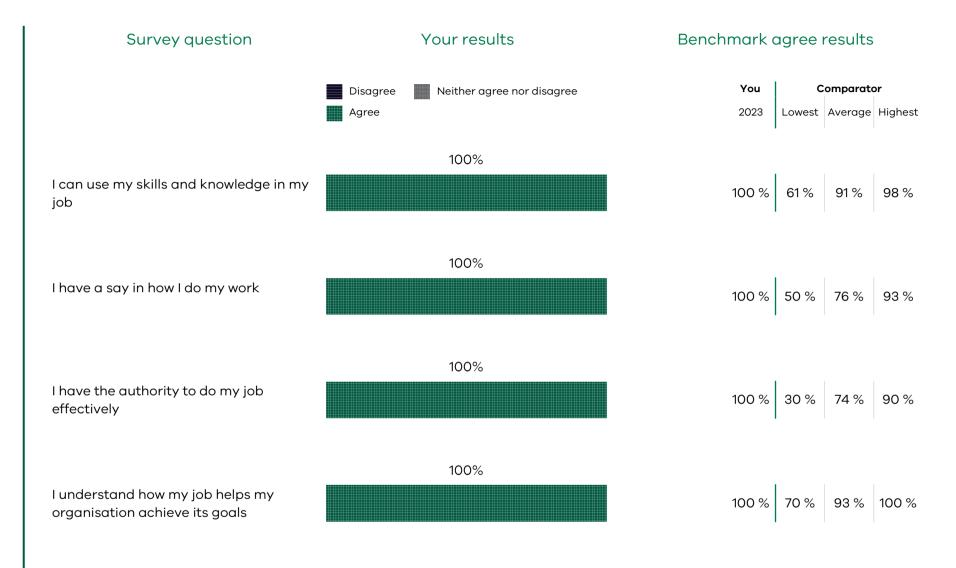
Under 'Your results', see results for each auestion in descending order by most agreed.

'Agree' combines responses for agree and strongly agree and 'Disagree' combines responses for disagree and strongly disagree.

Under 'Benchmark results', compare your comparator groups overall, lowest and highest scores with your own.

Example

100% of your staff who did the survey agreed or strongly agreed with "I can use my skills and knowledge in my job'.





53

Job enrichment 2 of 2

What this is

This is how staff feel about their autonomy at work and role clarity.

Why this is important

Job enrichment is one of the main drivers of employee engagement and workplace wellbeing.

How to read this

Under 'Your results', see results for each question in descending order by most agreed.

'Agree' combines responses for agree and strongly agree and 'Disagree' combines responses for disagree and strongly disagree.

Under 'Benchmark results', compare your comparator groups overall, lowest and highest scores with your own.

Example

90% of your staff who did the survey agreed or strongly agreed with 'I clearly understand what I am expected to do in this job'.

Survey question Your results Benchmark agree results Neither agree nor disagree Disagree Agree 10% 90% I clearly understand what I am expected to do in this job

Victorian **Public Sector** Commission



Comparator

Lowest Average Highest

86 %

97 %

You

2023

90 %

57 %



Meaningful work

What this is

This is how staff feel about their contribution and how worthwhile their work is.

Why this is important

Staff who feel their work is meaningful can help achieve individual, team and organisational outcomes.

How to read this

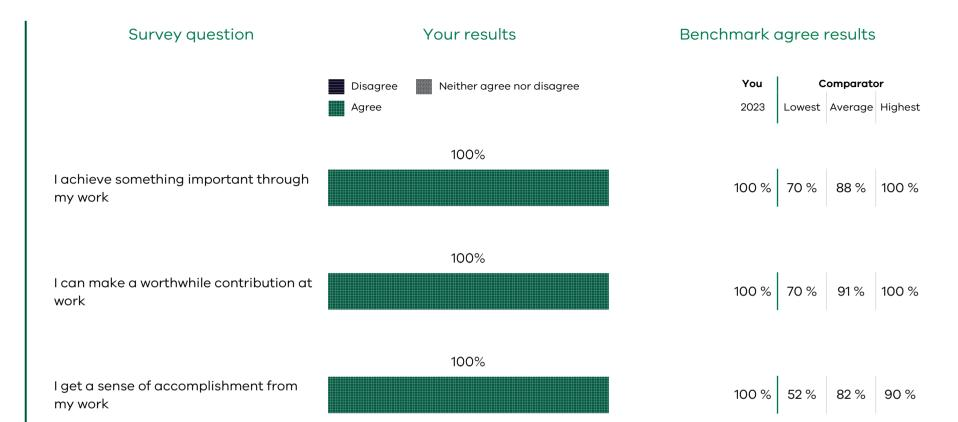
Under 'Your results', see results for each question in descending order by most agreed.

'Agree' combines responses for agree and strongly agree and 'Disagree' combines responses for disagree and strongly disagree.

Under 'Benchmark results', compare your comparator groups overall, lowest and highest scores with your own.

Example

100% of your staff who did the survey agreed or strongly agreed with 'I achieve something important through my work'.





55

People matter survey | results

Flexible working

What this is

This is how well you organisation supports staff to work flexibly.

Why this is important

Supporting flexible working can improve employee wellbeing.

How to read this

Under 'Your results', see results for each question in descending order by most agreed.

'Agree' combines responses for agree and strongly agree and 'Disagree' combines responses for disagree and strongly disagree.

Under 'Benchmark results', compare your comparator groups overall, lowest and highest scores with your own.

Example

80% of your staff who did the survey agreed or strongly agreed with 'My manager supports working flexibly'.

Survey question Your results Benchmark agree results Comparator You Neither agree nor disagree Disaaree Don't know Agree 2023 Lowest Average Highest 10% 80% My manager supports working flexibly 80 % 71 % 10% 10% 70% I am confident that if I requested a 70 % 50 % flexible work arrangement, it would be given due consideration 20%





82 %

73 %

100 %



People matter survey

2023

Have your say

Overview

Result summary

People outcomes

engagement index

satisfaction, stress,

intention to stay,

Scorecard:

Report overview

About your report

anonymity

- Privacy and
 - Engagement Scorecard:
- Survey's theoretical
- framework Your comparator group
- Your response rate
- Satisfaction Work-related stress levels

inclusion

- Work-related stress causes
- Intention to stay

Key differences

- Scorecard: emotional effects of work
- Scorecard:
- negative behaviour Bullying

Inclusion

- Sexual harassment
- Discrimination Violence and aggression

- Highest scoring
- Lowest scoring Biggest positive difference from
- comparator Biggest negative
- difference from comparator

- **Taking action**
- Taking action questions

Detailed results

Senior leadership

 Senior leadership auestions

Organisational

- climate
- Scorecard
- Organisational integrity
- Collaboration
- Safety climate

Workgroup climate

- Scorecard • Quality service
 - delivery

Job and manager factors Scorecard

Workload

Learning and

development

Job enrichment

Meaningful work

Flexible working

Manager leadership

Manager support

Public sector values

- Scorecard
- Responsiveness
- Integrity
- Impartiality
- Accountability
- Respect
- Leadership
- Human rights





57

- Innovation
- Workgroup support
- Safe to speak up

Scorecard 1 of 2 $\,$

What this is

This is a set of 7 values that form the basis for the professional and ethical conduct of everyone who works in the public sector.

Why this is important

There's a strong link between workplace culture and how staff perceive their organisation lives the public sector values.

How to read this

Each label represents a group of questions in the survey about public sector values. Each result is the overall percentage of positive responses for your organisation, comparator and public sector.

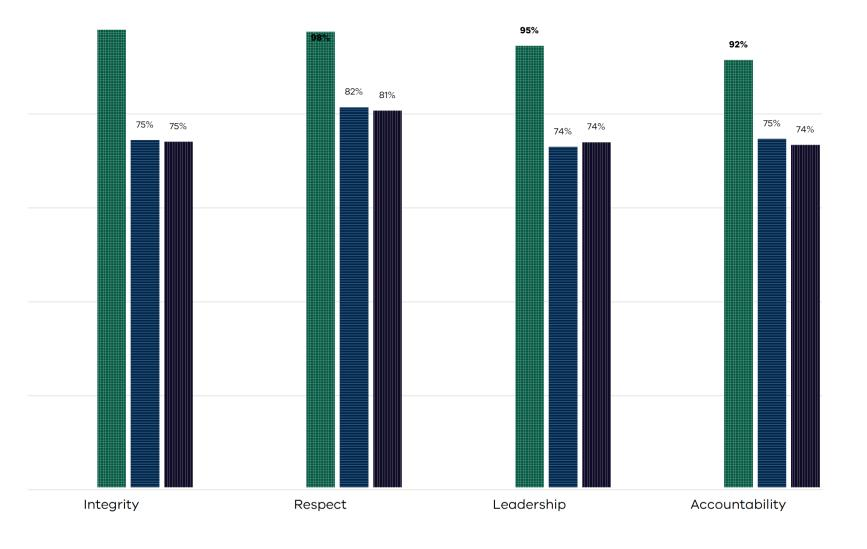
Example

In 2023:

• 99% of your staff who did the survey responded positively to questions about Integrity .

Compared to:

• 75% of staff at your comparator and 75% of staff across the public sector.



You 2023 Comparator 2023 🛄 Public sector 2023





Scorecard 2 of 2

What this is

This is a set of 7 values that form the basis for the professional and ethical conduct of everyone who works in the public sector.

Why this is important

There's a strong link between workplace culture and how staff perceive their organisation lives the public sector values.

How to read this

Each label represents a group of questions in the survey about public sector values. Each result is the overall percentage of positive responses for your organisation, comparator and public sector.

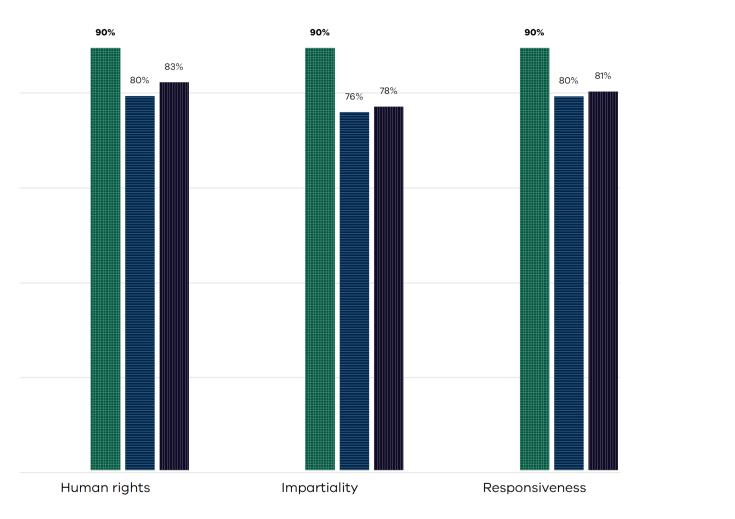
Example

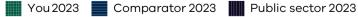
In 2023:

90% of your staff who did the survey • responded positively to questions about Human rights .

Compared to:

• 80% of staff at your comparator and 83% of staff across the public sector.









Responsiveness

What this is

This is how responsive your staff feel they are to the community.

Why this is important

Staff need to feel they can adapt to the changing demands and circumstances of our clients and stakeholders.

How to read this

Under 'Your results', see results for each question in descending order by most agreed.

'Agree' combines responses for agree and strongly agree and 'Disagree' combines responses for disagree and strongly disagree.

Under 'Benchmark results', compare your comparator groups overall, lowest and highest scores with your own.

Example

90% of staff who did the survey agreed or strongly agreed with 'My workgroup provides high quality advice and services'.

Survey question



10%

Benchmark agree results

1.1

You	Comparator		
2023	Lowest	Average	Highest
I	I		
	I		
90 %	56 %	80 %	100 %

My workgroup provides high quality advice and services





Integrity 1 of 2

What this is

Integrity is being honest and transparent, conducting ourselves properly and using our powers responsibly.

Why this is important

The Victorian community need high trust in how everyone in the public sector works and what they do.

How to read this

Under 'Your results', see results for each auestion in descending order by most agreed.

'Agree' combines responses for agree and strongly agree and 'Disagree' combines responses for disagree and strongly disagree.

Under 'Benchmark results', compare your comparator groups overall, lowest and highest scores with your own.

Example

100% of staff who did the survey agreed or strongly agreed with 'I feel safe to challenge inappropriate behaviour at work'.







61

Integrity 2 of 2

What this is

Integrity is being honest and transparent, conducting ourselves properly and using our powers responsibly.

Why this is important

The Victorian community need high trust in how everyone in the public sector works and what they do.

How to read this

Under 'Your results', see results for each question in descending order by most agreed.

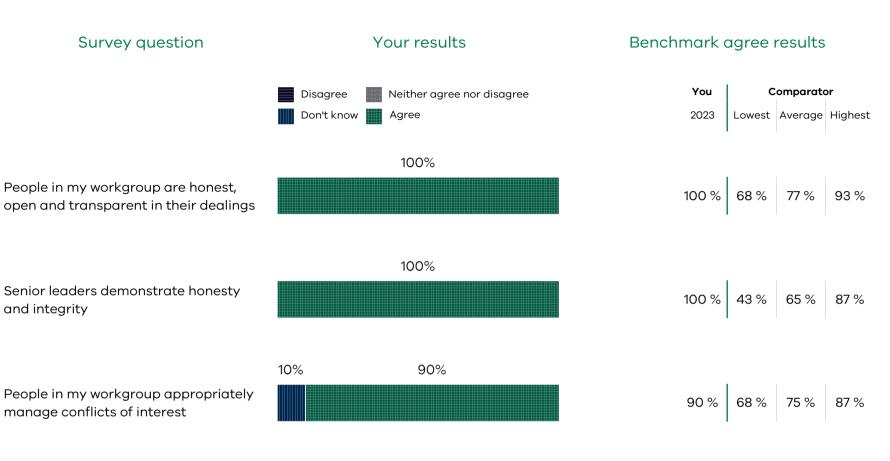
'Agree' combines responses for agree and strongly agree and 'Disagree' combines responses for disagree and strongly disagree.

and integrity

Under 'Benchmark results', compare your comparator groups overall, lowest and highest scores with your own.

Example

100% of staff who did the survey agreed or strongly agreed with 'People in my workgroup are honest, open and transparent in their dealings'.





Public sector values Survey question Your results Benchmark agree results Impartiality What this is Comparator You Neither agree nor disagree Disaaree Impartiality is how your staff feel an Agree 2023 Lowest Average Highest Don't know organisation makes informed decisions and provides stable advice on merit, 90% 10% without bias, favouritism or self interest. My workgroup acts fairly and without Why this is important 90 % 52 % 74 % 90 % bias We all have an obligation to be impartial and make objective and fair decisions that are open to scrutiny. 10% 90% How to read this Under 'Your results', see results for each People in my workgroup are politically 90 % 57 %

impartial in their work

question in descending order by most

'Agree' combines responses for agree and strongly agree and 'Disagree' combines responses for disagree and strongly

Under 'Benchmark results', compare your comparator groups overall, lowest and

90% of staff who did the survey agreed or strongly agreed with 'My workgroup acts

highest scores with your own.

fairly and without bias'.

agreed.

disagree.

Example



CTORIA

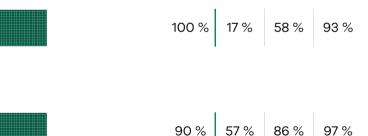
Victorian

Public Sector Commission

Neither agree nor disagree Disaaree Don't know 🚺 Agree 100% I understand how my job helps my organisation achieve its goals 100% My workgroup uses its resources well 100% Senior leaders provide clear strategy and direction 10% 90% I clearly understand what I am expected to do in this job

Your results







90 % 57 %



Public sector values

Accountability 1 of 2

What this is

Accountability is if your staff feel they work to clear objectives in a transparent manner and can accept responsibility for decisions.

Why this is important

As we all make decisions on behalf of Victorians, we must be accountable in the resources we use.

How to read this

Under 'Your results', see results for each question in descending order by most agreed.

'Agree' combines responses for agree and strongly agree and 'Disagree' combines responses for disagree and strongly disagree.

Under 'Benchmark results', compare your comparator groups overall, lowest and highest scores with your own.

Example

100% of staff who did the survey agreed or strongly agreed with 'I understand how my job helps my organisation achieve its goals'.

Survey question

Accountability 2 of 2

What this is

Accountability is if your staff feel they work to clear objectives in a transparent manner and can accept responsibility for decisions.

Why this is important

As we all make decisions on behalf of Victorians, we must be accountable in the resources we use.

How to read this

Under 'Your results', see results for each question in descending order by most agreed.

'Agree' combines responses for agree and strongly agree and 'Disagree' combines responses for disagree and strongly disagree.

Under 'Benchmark results', compare your comparator groups overall, lowest and highest scores with your own.

Example

70% of staff who did the survey agreed or strongly agreed with 'My workgroup has clear lines of responsibility'.

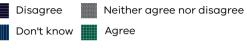
Survey question

My workgroup has clear lines of

responsibility



Your results



70% 10%

20%

Benchmark agree results

Comparator		
Lowest	Average	Highest
50 %	73 %	85 %
	Lowest	





Respect 1 of 2

What this is

Respect is how your staff feel they're treated in the workplace and community.

Why this is important

All staff need to treat their colleagues and Victorians with respect.

How to read this

Under 'Your results', see results for each question in descending order by most agreed.

'Agree' combines responses for agree and strongly agree and 'Disagree' combines responses for disagree and strongly disagree.

Under 'Benchmark results', compare your comparator groups overall, lowest and highest scores with your own.

Example

100% of staff who did the survey agreed or strongly agreed with 'My manager listens to what I have to say'.







Respect 2 of 2

What this is

Respect is how your staff feel they're treated in the workplace and community.

Why this is important

All staff need to treat their colleagues and Victorians with respect.

How to read this

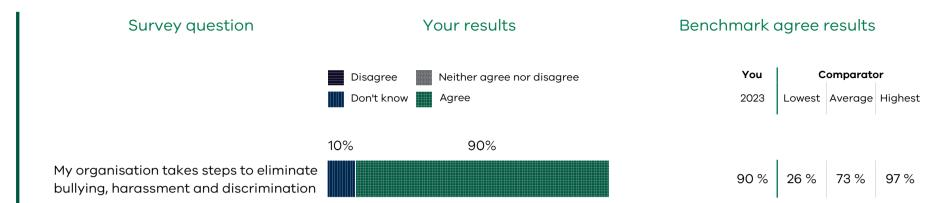
Under 'Your results', see results for each question in descending order by most agreed.

'Agree' combines responses for agree and strongly agree and 'Disagree' combines responses for disagree and strongly disagree.

Under 'Benchmark results', compare your comparator groups overall, lowest and highest scores with your own.

Example

90% of staff who did the survey agreed or strongly agreed with 'My organisation takes steps to eliminate bullying, harassment and discrimination'.







Leadership

What this is

Leadership is how your staff feel an organisation implements and promotes the public sector values.

Why this is important

Good leadership plays a role in the development of workplace culture.

It also gives Victorians confidence that staff in the public sector behave to a high standard.

How to read this

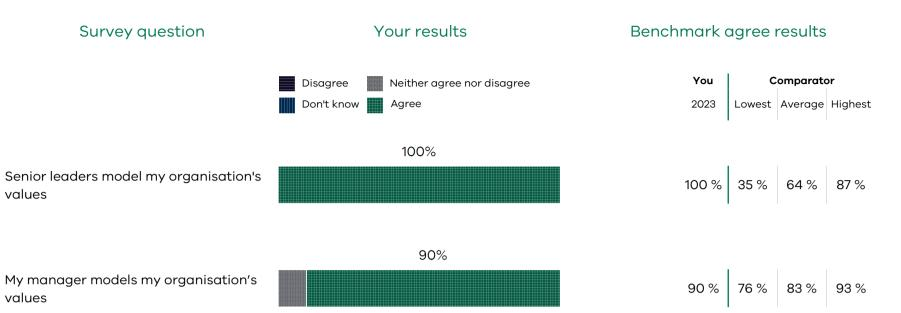
Under 'Your results', see results for each question in descending order by most agreed.

'Agree' combines responses for agree and strongly agree and 'Disagree' combines responses for disagree and strongly disagree.

Under 'Benchmark results', compare your comparator groups overall, lowest and highest scores with your own.

Example

100% of staff who did the survey agreed or strongly agreed with 'Senior leaders model my organisation's values'.



10%





People matter survey | results

Public sector values

Human rights

What this is

Human rights is how your staff feel their organisation upholds basic human rights.

Why this is important

Using the Victorian Charter of Human Rights, organisations must consider human rights in how they work and act.

human rights

my work

How to read this

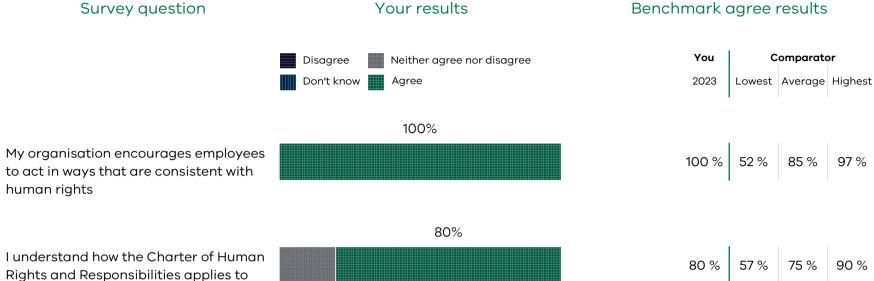
Under 'Your results', see results for each auestion in descending order by most agreed.

'Agree' combines responses for agree and strongly agree and 'Disagree' combines responses for disagree and strongly disagree.

Under 'Benchmark results', compare your comparator groups overall, lowest and highest scores with your own.

Example

100% of staff who did the survey agreed or strongly agreed with 'My organisation encourages employees to act in ways that are consistent with human rights'.







People matter survey

2023

Have your say

Overview

Result summary

People outcomes

engagement index

satisfaction, stress,

intention to stay,

Scorecard:

Report overview

About your report

anonymity

- Privacy and
 - Engagement Scorecard:
- Survey's theoretical
- framework Your comparator group
- Your response rate
- Satisfaction Work-related stress levels

inclusion

- Work-related stress causes
- Intention to stay

Key differences

Highest scoring

difference from

comparator

- Scorecard: emotional Lowest scoring effects of work
- Biggest positive difference from negative behaviour comparator
 - Biggest negative
- Sexual harassment Discrimination
- Violence and aggression

Inclusion

Scorecard:

Bullying

- **Taking action**
- Taking action questions

Detailed results

Senior leadership

 Senior leadership auestions

Organisational

- climate
- Scorecard
- Organisational integrity
- Collaboration
- Safety climate

Workgroup climate

- Scorecard • Quality service
 - delivery
- Innovation
- Workgroup support • Safe to speak up
- development

factors

Scorecard

- Public sector values
- Scorecard
- Responsiveness

- Respect

- Integrity
- Impartiality
- Accountability

- - Leadership
 - Human rights
- Questions requested by your organisation

2020

Topical questions

Questions on topical

additional auestions

Gender Equality Act

Custom auestions

issues, includes

that support the

Demographics

- Age, gender, variations in sex characteristics and sexual orientation Aboriginal and/or
 - Torres Strait Islander Disability
- Cultural diversity
- Employment
- Adjustments
- Caring





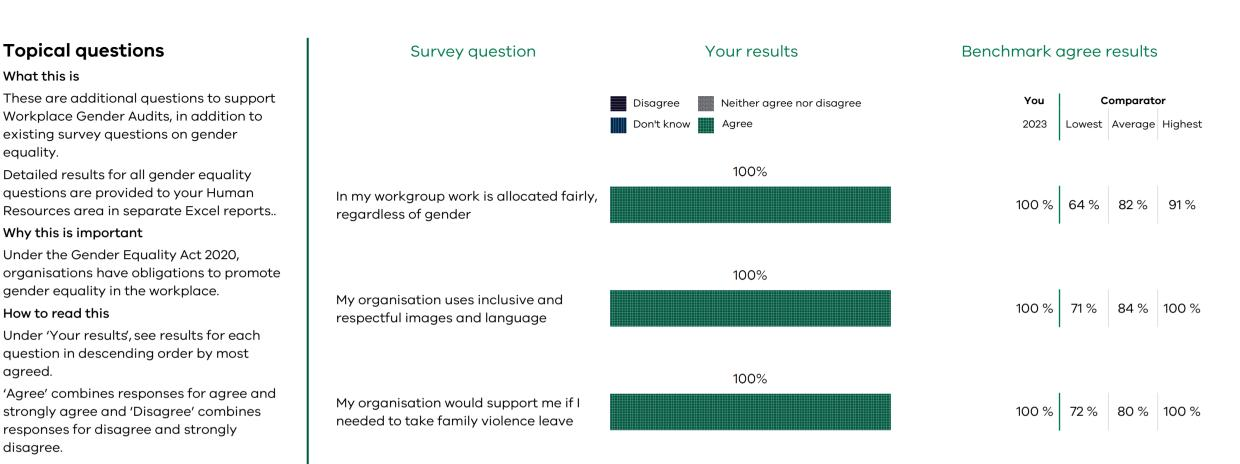


- Manager support Workload Learning and
- Job enrichment
- Meaningful work
- Flexible working



Job and manager

Manager leadership



Under 'Benchmark results', compare your comparator groups overall, lowest and highest scores with your own.

Example

disagree.

agreed.

What this is

equality.

How to read this

100% of your staff who did the survey agreed or strongly agreed with 'In my workgroup work is allocated fairly, regardless of gender'.

People matter survey | results





71

Topical questions

What this is

Results for additional questions that gather data on whole of Government sector issues.

Why this is important

The People matter survey is an efficient way to gather data on public sector issues, avoiding additional surveys.

How to read this

Under 'Your results', see results for each question in descending order by most agreed.

'Agree' combines responses for agree and strongly agree and 'Disagree' combines responses for disagree and strongly disagree.

Under 'Benchmark results', compare your comparator groups overall, lowest and highest scores with your own.

Example

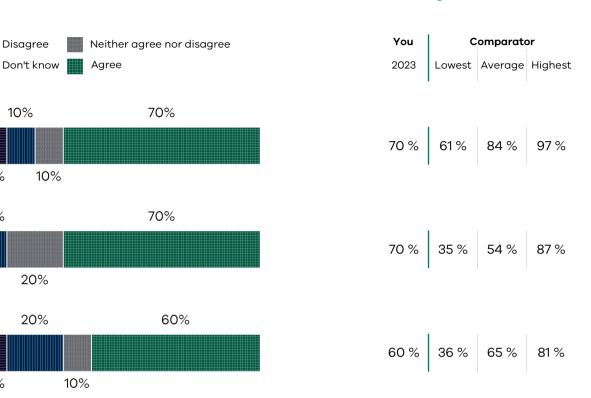
70% of your staff who did the survey agreed or strongly agreed with " understand how the Code of Conduct for Victorian public sector employees applies to my work'.

Survey question

Lunderstand how the Code of Conduct for Victorian public sector employees applies to my work

My workgroup gives frank and fearless advice to our managers and leaders (including the Minister, where applicable)

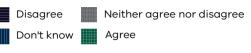
I am confident that if I requested to go on secondment to support urgent government work, it would be given due consideration





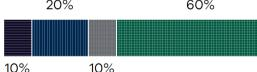


Your results









Benchmark agree results



Victorian Public Sector Commission



vpsc.vic.gov.au/peoplemattersurvey







73

People matter survey | results